

06 August 2023 Date of Issue

## **ASSURANCE** ADVISORY NOTE Evaluation No. ACTC-8216-99-01R Issue 01 Revision 01 [2024]

BONDOR BUSHFIRE COMPLIANCE

#### **EXECUTIVE SUMMARY** 1

Assurance has been engaged by Bondor to undertake a review of the following products for their suitability in wall, roof, and fencing applications in bushfire prone areas and their compliance with AS 3959:2018 for BAL 12.5 to BAL FZ and thus compliance with National Construction Code 2022 Volume One Clauses G5P1, G5D1, G5D2 and G5D3 and Volume Two H7D4.

AS 3959:2018 does not place conditions on the insulation. Requirements are placed on the external most lining material under BAL 12.5 to BAL 40 to be of steel sheeting. Systems complying with BAL FZ are to be tested to AS 1530.8.2 or achieve a Fire Resistance Level of at least 30/30/30. The review included the following products or systems with external steel skins:

The review included the following systems:

- BondorPanel •
- Bondor-X 50, 75 and 100mm •
- DesignerWall •
- EconoClad •
- Equideck •
- Equitilt •
- Equitilt Flameguard •
- Equitilt Flamequard Plus •
- InsulRoof

- InsulWall
- LuxeWall Flameguard
- Luxewall
- MetecnoInspire
- **MetecnoPanel** •
- MetecnoSpan
- **SmoothPanel** •
- SolarSpan
- SolarSpan-X 60, 80 and 100mm
- InsulRoof-X 60, 80 and 100mm •

Each of the above systems is considered to comply with the requirements of AS 3959:2018 for the requirements of external cladding and roofing where applicable to BAL 12.5 to BAL 40 as each system has an external steel sheeting.

LuxeWall Flameguard (FRL 90/90/90), Equitilt Flameguard Plus (FRL up to -/180/180), and MetecnoPanel 200mm (FRL up to -/60/30) achieve an FRL of at least -/30/30 when tested from the outside and are therefore suitable for BAL FZ applications.

#### FIRE SAFETY MEASURES 2

BAL 12.5 to BAL 40 AS 3959 allows external wall cladding for BAL 12.5 to BAL 40 to be non-combustible material or the cladding that is fixed externally to a timber or steel framed wall and is steel sheeting. The above listed external wall cladding and roofing products satisfy this criteria.

Assurance Laboratory Office VOC Vienna Office Centre Graben 12 1010 Wien info@assurancectc.com 1800 957 059





**BAL FZ** | AS 3959 allows external wall cladding for BAL FZ provided the system is noncombustible or complies with AS 1530.8.2 or achieves an FRL of at least 30/30/30 or -/30/30 when tested from the outside. LuxeWall Flameguard (FRL 90/90/90), Equitilt Flameguard Plus (FRL up to 180/180/180) and MetecnoPanel 200mm (FRL up to -/60/30) are considered to satisfy BAL FZ requirements under AS 3959.

**Joints** | All joints in the external surface material of the wall shall be covered, sealed overlapped, backed, or butt-jointed to prevent gaps greater than 3mm.

Junctions All exposed core material is to be encapsulated with non-combustible material to satisfy BAL requirements.

**Vents and weep holes** | Vents and weep holes are to be protected as per AS 3959:2018 for the respective BAL zone.

**Fencing** | AS 3959 does not provide any requirements for fencing, but acknowledges that fencing may reduce exposure of a building to embers, radiant heat, and flame contact. While no advice is provided on their use in the standard, designers may consider utilising fencing to improve survivability above the base levels established in AS 3959.

## 3 CONCLUSION

The National Construction Code 2022 Volume One Clause G5P1, G5D1, G5D2, and G5D3 and Volume Two H7D4 requires that Buildings of Class 1, 2, 3 and associated Class 10 buildings or decks located in designated Bushfire prone areas be constructed in accordance with AS 3959.

The following Bondor products are considered to be consistent and satisfy the requirements of AS 3959 for BAL 12 to BAL 40 for wall and roof applications and are to be installed in accordance with respective product installation instructions provided by Bondor: EconoClad; LuxeWall; Equideck; MetecnoInspire; Equitilt Flameguard; Equitilt Flameguard Plus; Equitilt; MetecnoPanel; MetecnoSpan; InsulRoof; InsulRoof-X 60, 80 and 100mm; SmoothPanel; InsulWall; SolarSpan; SolarSpan-X 60, 80 and 100mm; LuxeWall Flameguard; BondorPanel and Bondor-X 50, 75 and 100mm.

Bondor DesignerWall is a fencing material and as such is outside the scope of AS 3959 for determining a BAL application. Being a non-combustible material however, it is considered to provide improved survivability through its capacity to shield a dwelling from embers, radiant heat, and flame contact from a bushfire.

The following Bondor products are considered to be consistent and satisfy the requirements of AS 3959 for BAL FZ for wall applications and are to be installed in accordance with respective product installation instructions provided by Bondor: Equitilt Flameguard Plus; MetecnoPanel (200mm); and LuxeWall Flameguard.

The above information is based on the following data sheets and their versions:

<ul> <li>EconoClad</li> </ul>	v15 current 19/04/2024
LuxeWall	v13 current 07/03/2024
<ul> <li>Equideck</li> </ul>	v52 current 31/05/2023
MetecnoInspire	v17 current 31/05/2023
<ul> <li>Equitilt Flameguard</li> </ul>	v55 current 19/04/2024
<ul> <li>Equitilt Flameguard Plus</li> </ul>	v55 current 19/04/2024
Equitilt	v8 current 31/05/2023
<ul> <li>MetecnoSpan</li> </ul>	v60 current 29/11/2023
<ul> <li>InsulRoof</li> </ul>	v20 current 31/05/2023





- SmoothPanel
- InsulWall
- SolarSpan
- LuxeWall Flameguard
- BondorPanel
- MetecnoPanel

v6 current 28/07/2022 v47 current 31/05/2023 v54 current 31/05/2023 v9 current 16/04/2024 v52 current 31/05/2023 v60 current 29/11/2023

The above information of MetecnoPanel is also based on the following:

• Exova Warringtonfire Test Report with EWFA Report No: 2464400

This advisory note serves as a certificate from a professional engineer in accordance with Clause A5G3 (1)(e) of the BCA 2022. Benjamin Hughes-Brown is a Chartered Professional Engineer and Fellow of Engineers Australia with over 15 years of experience in fire safety engineering. Benjamin satisfies the criteria established by BCA Clause A5G1 being a professional engineer. This is a report from a professional engineer.

The above Bondor products are considered to be consistent and satisfy the requirements of AS 3959:2018 for BAL 12.5 to BAL FZ areas for wall and roof application and are to be installed in accordance with the respective product installation instructions provided by Bondor. The above information is based on the data sheets listed above, system elements as well as their respected fire test(s).

Tom Lewis Technical Lead Engineer BEng (ANU)

Benjamin Hughes-Brown FIEAust CPEng NER APEC Engineer IntPE(Aus)

CPEng, NER (Fire Safety / Mech) 2590091, RPEQ 11498, BDC-1875, PRE0000303, DEP0000317, PE0001872 MFireSafety (UWS), BEng (UTS), GradDipBushFire (UWS), DipEngPrac (UTS), DipEng (CIT)



Version 52 Current as of: 31/05/23

### **Product Description**

BondorPanel® is a versatile and high performing insulated wall and ceiling panel used in controlled environments such as cold storage, food preparation areas and clean rooms, but extends its use to transportable offices, wall partitions and many other applications.

Panel Properties							
Panel Thickness (mm)	50	75	100	125	150	200	250
Typical Mass (kg/m <sup>2</sup> )	11.3	11.6	12.0	12.3	12.7	13.3	14.0
SL Grade Declared $\lambda$ (W/m.K) at 23°C	0.042	0.042	0.042	0.042	0.042	0.042	0.042
SL Grade Declared R-value (m <sup>2</sup> K/W) at 23°C	1.20	1.80	2.40	3.00	3.60	4.85	6.05
SL Grade Total R-value (m <sup>2</sup> K/W) at 6°C	1.45	2.10	2.74	3.38	4.03	5.31	6.60
SL Grade Total R-value (m <sup>2</sup> K/W) at 15°C (Winter)	1.41	2.04	2.66	3.28	3.91	5.16	6.41
SL Grade Total R-value (m <sup>2</sup> K/W) at 30°C (Summer)	1.34	1.94	2.53	3.13	3.72	4.91	6.09
Note: The Declared R-value is at	23°C in acc	ordance wi	th AS/NZS 4	4859.1:201	8 & AS/NZS	6 4859.2:20	18.

## Span Table

NON-CYCLONIC REGION A&B (WALL APPLICATIONS ONLY) SL Grade EPS-FR Core / 0.6mm Steel Skins.

Maximum uniformly distributed ultimate wind load (kPa) for the given span:

Single Span, wind pressure acting outwards								
	Span (mm)			Panel	Thickness	; (mm)		
	Spari (mm)	50	75	100	125	150	200	250
	1500	3.39	5.09	6.79	8.48	10.18	13.58	16.97
	2700	1.86	2.83	3.77	4.71	5.66	7.54	9.43
	3900	0.95	1.57	2.09	2.62	3.14	4.19	5.24
	5100	0.54	0.92	1.22	1.53	1.84	2.45	3.06
	6300	0.33	0.60	0.80	1.00	1.20	1.60	2.01
	7500	-	0.42	0.57	0.71	0.85	1.13	1.42
	8700	-	0.30	0.42	0.53	0.63	0.84	1.05

#### Multi Span, wind pressure acting outwards

Spop (mm)			Panel	Thickness	s (mm)		
Span (mm)	50	75	100	125	150	200	250
1500	2.72	4.07	5.43	6.79	8.15	9.92	9.92
2700	1.51	2.26	3.02	3.77	4.53	5.51	5.51
3900	1.04	1.57	2.09	2.61	3.13	3.82	3.82
5100	0.61	0.92	1.22	1.53	1.84	2.45	2.92
6300	0.40	0.60	0.80	1.00	1.20	1.60	2.01
7500	0.28	0.42	0.57	0.71	0.85	1.13	1.42
8700	-	0.32	0.42	0.53	0.63	0.84	1.05

#### \*Refer notes 1-4.

## Span Table Internal Cold Storage

SL Grade EPS-FR Core / 0.6mm Steel Skins. Maximum span (mm):

Single Span, internal cold storage 0°C or more							
Span (mm)	Panel Thickness (mm)						
Span (mm)	50	75	100	125	150	200	250
Walls (Non-Load Bearing)	-	5700	7100	8300	9300	10800	12000
Walls (Load Bearing)	-	5100	6500	7500	8200	9500	10700
Ceilings	-	5100	6300	7200	7800	9000	9900

#### Multi-span, internal cold storage 0°C or more

	•							
		Panel Thickness (mm)						
Span (mm)	50	75	100	125	150	200	250	
Walls (Non-Load Bearing)	-	6500	7500	8900	9100	10500	11700	
Walls (Load Bearing)	-	6000	6900	7700	8400	9700	10900	
Ceilings	-	5300	6000	6900	7500	8600	9600	
*Refer notes 3-10.								

CODEMARK' Certificate CM40189 8 **BAL40** Colerbond

Core	EPS-FR
	(Expanded Polystyrene with fire retardant)
Width (cover mm)	1200
Thickness (mm)	50, 75, 100, 125, 150, 200, 250
Length	Up to 16m (check for availability)
External Material	BlueScope COLORBOND <sup>®</sup> Steel 0.6mm G300 CRP Grade
External Finishes	Plain, Ribbed, Satinline
Exterior Colour Options	COLORBOND <sup>®</sup> Intramax <sup>™</sup> or other
	standard & non-standard colours
Internal Material	BlueScope Colorbond® Steel 0.6mm G300 CRP Grade
Internal Finishes	Plain
Interior Colour Options	COLORBOND <sup>®</sup> Intramax <sup>™</sup>
Paint System	AS/NZS 2728 & AS 1397
Acoustic Properties	Rw 24 - 25 depending on thickness
Material Group Numbers	Group 1 & 2ª
Bushfire Attack Level	BAL-40 (All exposed core to be covered with flashing)
Fire Hazard Properties	AS/NZS 1530.3
Ignitability Index	0
Spread of Flame Index	0
Heat Evolved Index	0
Smoke Index	2-3
SMOGRA <sub>RC</sub>	< 100

a. AS 5637.1 / AS ISO 9705 - BCA Group Number

BondorPanel® EPS-FR steel skinned insulated building panels conform to the requirements of the BCA Specification as either Group 2 or Group 1 depending on panel thickness and construction details. Refer Bondor<sup>®</sup> for more information.

The technical information contained in this document cover a breadth of applications where BondorPanel® may be used, which may be outside the scope of our Codemark certificate. Data specific to CodeMark certification can be found on BondorPanel®'s CoC CM40189.


SPAN TABLE NOTES:

- Extended span tables including cyclonic regions C&D and 300mm thick panel are also available. . Refer Rondor®
- 2. Fixing with min. 14g tek screws (x4 off) or mushroom head bolts (x2 off) per fixing point are Pressures specified are for wind gusts only per AS/NZS 1170.2.
- Deflection limit of span/150 applies, and in accordance with Serviceability Limit State criteria per AS/NZS 1170.0 TABLE C1.
- This span table applies for cold storage constructed wholly within a larger enclosed building. Pressure relief port is to be provided for a freezer in accordance with Bondor® recommendation 5
- Panel thicknesses of not less than 100mm are recommended for chillers, not less than 150mm for freezers and not less than 200mm for blast freezers, depending on structural considerations. Check 6 'R' value for insulation requirements. Fixing with mushroom head bolts (x1 off) minimum per panel per line of support is required.
- Self weight of the panel has been allowed for, plus an allowance of up to  $10 kg/m^2$  for light duty fittings (lights, etc.). No other dead loads permitted.
- Mon-trafficable maintenance access (concentrated load) of 140kg on any span has been allowed for. Distributed live load of 0.25kPa (as per AS/NZS 1170.1) has been allowed for. Bondor® tests comply with details outlined in AS 4040.0, AS 4040.1, AS 4040.2, AS 4040.3, AS 1562.1 and AS/
- NZS 1170.1.





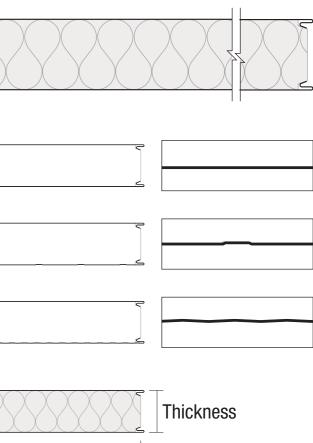
Joint
Profiles
Plain
Ribbed
Satinline
Dimensions



Bondor <sup>®</sup> National N
MELBOURNE
6 Dunmore Drive
Truganina VIC 3029
T: 03 8326 8000
F: 03 8326 8099
ADELAIDE
70 – 72 Rundle Road
Salisbury South SA 51
T: 08 8282 5000
F: 08 8282 5099
t Bondor® branch simply call 13

Metecno Pty Limited. ABN 44 096 402 934. The manufacturer reserves the right to change the specification without notice. Bondor®, BondorPanel®, CoolRoof®, DesignerWall®, EconoClad®, Equideck®, Equititte, Equiti LuxeWall®, Metecno®, Metecnolnspire®, MetecnoKasset®, MetecnoPanel®, MetecnoSpan®, MetecnoTherm®, SecureLap®, SolarSpan®, SolarLap® are trademarks of Metecno Pty Ltd. BlueScope, COLORBOND<sup>®</sup> Intramax<sup>™</sup> and colour names are trademarks of BlueScope Steel Limited. The colours shown in this publication have been reproduced to represent actual product colours as accurately as possible. However, given printing limitations, we recommend checking your chosen colour against an actual sample before placing orders. This advice is of a general nature only. Designers must provide for adequate structural performance and other Building Code requirements. This information is subject to change. Refer to Bondor® website for latest version. Consult Bondor<sup>®</sup> for your application. BON0126 Tech Data Sheets - BondorPanel v52 31/05/2023

## **Technical Data Sheet**



#### etwork

pq

SYDNEY 49 - 53 Newton Road Wetherill Park NSW 2164 T: 02 9609 0888 F: 02 9729 1114

ad 5106

LAUNCESTON 7 Connector Park Drive Kings Meadows TAS 7249 T: 03 6335 8500 F: 03 6335 8544


1300 300 099 or visit www.bondor.com.au





Version 15 Current as of: 19/04/24

## econoclad PIR





EconoClad® is a high performing and low cost roofing or walling insulated panel suitable for industrial and commercial cladding. EconoClad® has a non-ozone depleting fire-retardant PIR core bonded between a hi-tensile COLORBOND® steel roof and a silver/white/black, multi-layered foil/fibreglass/PVC flexible facings on the internal side. EconoClad® is a fast, economical and practical roof or wall cladding option.

Panel Properties					
Panel Thickness (mm)	25	40	60	80	100
Typical Mass (kg/m <sup>2</sup> )	5.6	6.3	7.1	7.9	8.7
Declared $\lambda$ (W/m.K) at 23°C	0.023	0.023	0.023	0.023	0.023
Declared R-value (m <sup>2</sup> K/W) at 23°C	1.15	1.85	2.75	3.65	4.55
Total R-value (m <sup>2</sup> K/W) at 15°C (Winter)	1.50	2.22	3.17	4.12	5.06
Total R-value (m <sup>2</sup> K/W) at 30°C (Summer)	1.98	2.64	3.51	4.38	5.25
Note: The Declared R-value is at 23°C in accordance with	AS/NZS 48	359.1:2018	8 & AS/NZS	4859.2:20	)18.

### **Span Table**

NON-CYCLONIC REGION A & B (ROOF APPLICATION ONLY) PIR Core / 0.42mm Hi-tensile External Steel Skin

Maximum uniformly distributed ultimate wind load (kPa) for the given span:


Wind prosou	Panel Thickness (mm)				
Span (mm)					
,	25, 40 & 60	80 & 100			
600	8.05	8.05			
900	5.38	5.38			
1200	4.05	4.05			
1500	3.25	3.25			
1800	-	2.51			
2100	-	1.72*			
2400	-	1.16*			
* Fee Destion D 1 OCI/De and 1 /	Di Da ann ha usad far 0100mm an	d 0.400mm enen reenestively			

\* For Region B, 1.86kPa and 1.43kPa can be used for 2100mm and 2400mm span respectively.

## **Recommended Uses**

Air conditioned offices, supermarkets, agricultural buildings, industrial buildings, warehouses, commercial buildings, domestic re-roofing.





	inde for radiana
Core	PIR (Fire-retardant Polyisocyanurate)
Width (cover mm)	1000
Thickness (mm)	25, 40, 60, 80, 100
Length	Up to 16m (check for availability)
External Material	0.42mm COLORBOND <sup>®</sup> steel
External Finishes	High-Rib Trapezoidal Cladding Profile
Exterior Colour Options	Surfmist <sup>®</sup> . Other colours available subject to minimum order quantities.
Internal Material	Lightweight Thermal Foil, Fibreglass, $PVC^{c}$
Internal Finishes	Foilback, Embossed PVC <sup>c</sup>
Interior Colour Options	Bright White, Silver
Pitch	2 degree minimum
Paint System	AS/NZS 2728 & AS 1397
Acoustic Properties	Rw 23
Material Group Numbers	Group 2ª
Bushfire Attack Level	BAL-40 (All exposed core to be covered with flashing)
FM Approval	4880 <sup>b</sup>
Environmental	Zero Ozone Depleting Potential (ODP)
Fire Hazard Properties	AS/NZS 1530.3
Ignitability Index	0
Spread of Flame Index	0
Heat Evolved Index	0
Smoke Index	1

a. AS 5637.1 / AS ISO 9705 - BCA Group Number

EconoClad® PIR steel skinned insulated building panels conform to the requirements of the BCA Specification as Group 2.

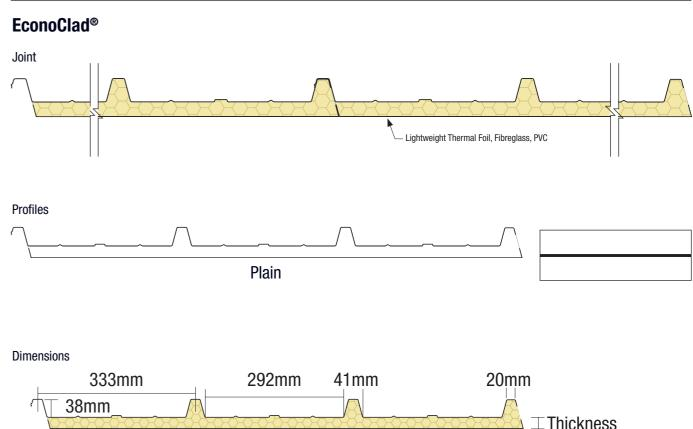
b. When used as internal wall and ceiling, EconoClad® can achieve FM Approval. Refer to your local Metecno® branch for details.

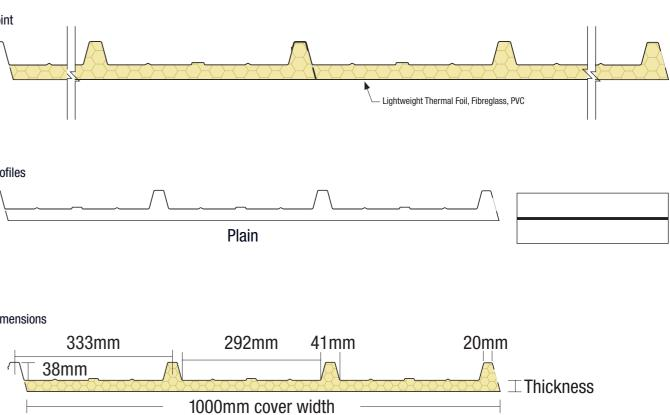
c. For Fire Hazard Properties of EconoClad® with PVC internal facing, contact Metecno®.

The technical information contained in this document cover a breadth of applications where EconoClad® may be used, which may be outside the scope of our Codemark certificate. Data specific to CodeMark certification can be found on EconoClad®'s CoC CM40234.

NOTES

- 1. Extended span tables including cyclonic regions C&D and wind pressure acting inwards are also available. Refer Metecno®
- 2. Fixing with min. 14g tek screws (or equivalent) at each rib are required. Values only valid for use with steel members of bmt 1.5mm or thicker. For thinner steel substrates. fastener capacities must be checked.
- Pressures specified are for wind gusts only per AS/NZS 1170.2. Deflection limit of span/120 applies, and in accordance with Serviceability Limit State
- criteria per AS1562.1 Cl 5.5. 5. Self weight of the panel has been allowed for, plus an allowance of up to 10kg/m<sup>2</sup> for
- light duty fittings (lights, etc.). No other dead loads permitted.
- 6. Non-trafficable maintenance access (concentrated load) of 110kg on any one panel has been allowed for.
- Distributed live load of 0.25kPa (as per AS/NZS 1170.1) has been allowed for. Metecno® tests comply with details outlined in AS 4040.0, AS 4040.1, AS 4040.2, AS 4040.3, AS 1562.1 and AS/NZS 1170.1.
- 8. Min. roof slope of 2 degree applies





#### MetecnoPIR Manufacturing Sites

MetecnoPIR - QLD 111 Ingram Road Acacia Ridge QLD 4110 T: 07 3323 9900

#### To connect to your nearest MetecnoPIR branch simply call 1300 747 726 or visit www.metecnopir.com.au

Metecno Ptv Limited, ABN 44 096 402 934. The manufacturer reserves the right to change the specification without notice. Bondor®, BondorPanel® CoolRoof®, DesignerWall®, EconoClad®, Equideck®, Equitilt®, Equitilt FlameGuard®, Equitilt FlameGuard® Plus, InsulLiving®, InsulRoof®, InsulWall® LuxeWall®, Metecno®, Metecnolnspire®, MetecnoKasset®, MetecnoPanel®, MetecnoSpan®, MetecnoTherm®, SecureLap®, SolarSpan®, SolarLap® are trademarks of Metecno Pty Ltd. BlueScope, COLORBOND®, Intramax™ and colour names are trademarks of BlueScope Steel Limited. The colours shown in this publication have been reproduced to represent actual product colours as accurately as possible. However, given printing limitations, we recommend checking your chosen colour against an actual sample before placing orders. This advice is of a general nature only. Designers must provide for adequate structural performance and other Building Code requirements, \*Conditions may apply, \*\*Limited availability, minimum order quantity may be required. ^Check with NCC for permissible Solar Absorptance before selecting the exterior roof colour. Darker colours may be warranted for use in limited regions refer to www.metecnopir.com.au as this information is subject to change. Consult MetecnoPIR® for your application. B0N0126 Tech Data Sheets -MetecnoInspire v15 19/04/2024



MetecnoPIR - VIC 9-27 Amcor Way Campbellfield VIC 3061 T: 03 9250 3300







Version 52 Current as of: 31/05/23

## **Product Description**

 $\mathsf{Equideck}^{\circledast} \, \mathsf{EPS}\text{-}\mathsf{FR}$  insulated roofing panel system provides a flat and standing-seam like roof profile made from COLORBOND® steel, a pre-painted ceiling underside and high performance insulated core in an all-in-one roofing panel. Equideck® is made using Australian-made COLORBOND® steel for durability and delivers a long-spanning and thermally efficient roof.

Panel Properties							
Panel Thickness (mm)	50	75	100	125	150	200	250
Typical Mass (kg/m <sup>2</sup> )	11.3	11.6	12.0	12.3	12.7	13.3	14.0
SL Grade Declared $\lambda$ (W/m.K) at 23°C	0.042	0.042	0.042	0.042	0.042	0.042	0.042
SL Grade Declared R-value (m <sup>2</sup> K/W) at 23°C	1.20	1.80	2.40	3.00	3.60	4.85	6.05
SL Grade Total R-value (m²K/W) at 15°C (Winter)	1.40	2.03	2.65	3.27	3.90	5.15	6.40
SL Grade Total R-value (m²K/W) at 30°C (Summer)	1.38	1.98	2.57	3.17	3.76	4.95	6.13
Note: The Declared R-value is at 23°C in accordance with AS/NZS 4859.1:2018 & AS/NZS 4859.2:2018.							)18.

### Span Table

NON-CYCLONIC REGION A&B (ROOF APPLICATIONS ONLY)

SL Grade EPS-FR Core / 0.6mm Steel Skins.

Maximum uniformly distributed ultimate wind load (kPa) for the given span:

9	Single Span, wind pressure acting outwards										
		Panel Thickness (mm)									
	Span (mm)	50	75	100	125	150	200	250			
	1500	3.49	5.19	6.89	8.59	10.29	12.12	12.12			
	2700	1.97	2.93	3.88	4.82	5.77	6.78	6.79			
	3900	1.06	1.67	2.20	2.73	3.25	4.31	4.74			
	5100	-	1.02	1.33	.164	1.95	2.57	3.18			
	6300	-	-	0.91	1.11	1.32	1.72	2.13			
	7500	-	-	-	-	0.96	1.25	1.54			
	8700	-	-	-	-	-	0.96	1.18			

#### Multi Span, wind pressure acting outwards

Span (mm)	Panel Thickness (mm)									
Span (mm)	50	75	100	125	150	200	250			
1500	2.82	4.18	4.91	4.91	4.91	4.92	4.92			
2700	1.61	2.37	2.77	2.78	2.78	2.78	2.79			
3900	1.14	1.67	1.95	1.96	1.96	1.96	1.97			
5100	-	1.02	1.33	1.52	1.53	1.53	1.54			
6300	-	-	0.91	1.11	1.26	1.26	1.27			
7500	-	-	-	-	0.96	1.08	1.08			
8700	-	-	-	-	-	0.95	0.95			

## Quick and Easy installation

With the Equideck<sup>®</sup> unique panel design, the roofing, insulation and ceiling are installed in one simple operation. Equideck® does not need traditional requirements for ceiling lining, reflective membrane or insulating wool and painting, keeping construction time and on-site trades to a minimum





Core	EPS-FR (Expanded Polystyrene with fire retardant)
Width (cover mm)	1200
Thickness (mm)	50, 75, 100, 125, 150, 200, 250 (non-std options available)
Length	Up to 16m (check for availability)
External Material	BlueScope <sup>®</sup> COLORBOND <sup>®</sup> Steel 0.6mm G300
External Finishes	Plain, Ribbed, Satinline
Exterior Colour Options	Surfmist®
Internal Material	BlueScope <sup>®</sup> COLORBOND <sup>®</sup> Steel 0.6mm G300
Internal Finishes	Plain
Interior Colour Options	Surfmist <sup>®</sup>
Pitch	3 degrees minimum
Paint System	AS/NZS 2728 & AS 1397
Acoustic Properties	Rw 24 - 25 depending on thickness
Material Group Numbers	Group 1 & 2ª
Bushfire Attack Level	BAL-40 (All exposed core to be covered with flashing)
Fire Hazard Properties	AS/NZS 1530.3
Ignitability Index	0
Spread of Flame Index	0
Heat Evolved Index	0
Smoke Index	2-3
SMOGRA <sub>RC</sub>	< 100

a. AS 5637.1 / AS ISO 9705 - BCA Group Number

Equideck® EPS-FR steel skinned insulated building panels conform to the requirements of the BCA Specification as either Group 2 or Group 1 depending on panel thickness and construction details. Refer Bondor® for more inform

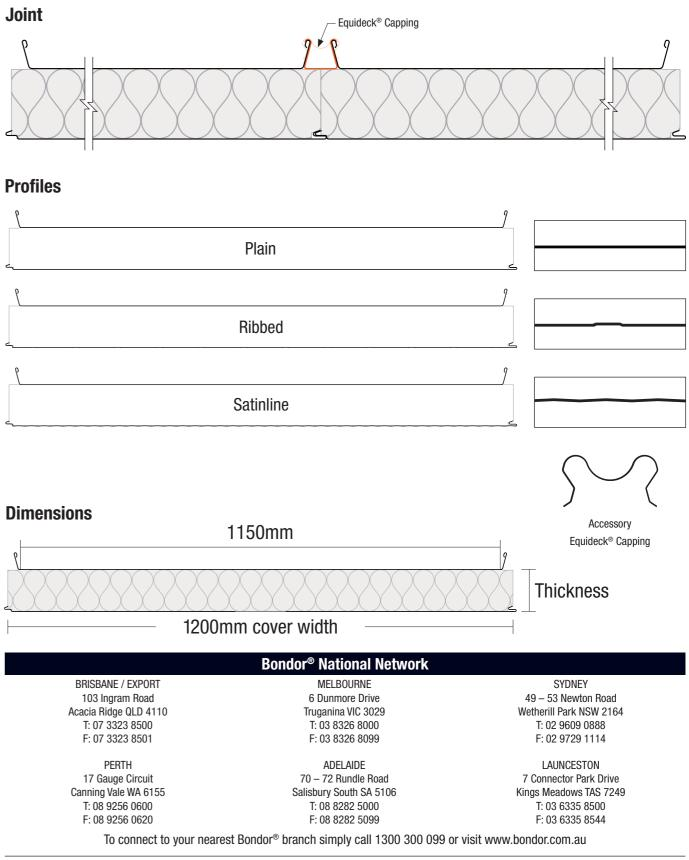
The technical information contained in this document cover a breadth of applications where Equideck® may be used, which may be outside the scope of our Codemark certificate. Data specific to CodeMark certification can be found on Equideck®'s CoC CM40195.

SPAN TABLE NOTES

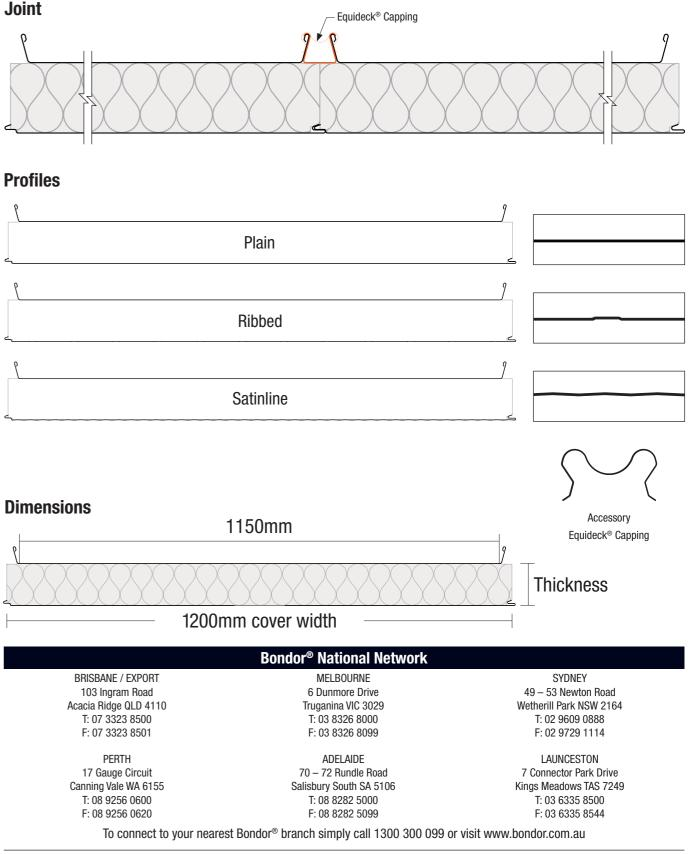
- Extended span tables including wind pressure acting inwards are also available. Refer Bondor<sup>®</sup>.
- Fixing details refer Bondor®.
- Pressures specified are for wind gusts only per AS/NZS 1170.2. Deflection limit of span150 applies, and in accordance with Serviceability Limit State criteria per AS/NZS 1170.0 TABLE C1. 4.
- Self weight of the panel has been allowed for, plus an allowance of up to 10kg/m<sup>2</sup> for light 5.
- duty fittings (lights, etc.). No other dead loads permitted. Non-trafficable maintenance access (concentrated load) of 140kg on any span has been 6. allowed for.
- Distributed live load of 0.25kPa (as per AS/NZS 1170.1) has been allowed for. Bondor® tests 7 comply with details outlined in AS 4040.0, AS 4040.1, AS 4040.2, AS 4040.3, AS 1562.1 and AS/NZS 1170.1.
- Min. roof slope of 3 degree applies.







l	
	Plain
P	
	Ribbed
P	
	Satinline



	Bondor <sup>®</sup> National N
BRISBANE / EXPORT	MELBOURNE
103 Ingram Road	6 Dunmore Drive
Acacia Ridge QLD 4110	Truganina VIC 3029
T: 07 3323 8500	T: 03 8326 8000
F: 07 3323 8501	F: 03 8326 8099
PERTH	ADELAIDE
17 Gauge Circuit	70 – 72 Rundle Roa
Canning Vale WA 6155	Salisbury South SA 51
T: 08 9256 0600	T: 08 8282 5000
F: 08 9256 0620	F: 08 8282 5099
To connect to your nearest	Bondor <sup>®</sup> branch simply call 1

Metecno Pty Limited. ABN 44 096 402 934. The manufacturer reserves the right to change the specification without notice. Bondor®, BondorPanel®, CoolRoof®, DesignerWall®, EconoClad®, Equideck®, Equitilt®, Equitilt FlameGuard®, Equitilt FlameGuard® Plus, InsulLiving®, InsulRoof®, Ins LuxeWall®, Metecno®, Metecnolnspire®, MetecnoKasset®, MetecnoPanel®, MetecnoSpan®, MetecnoTherm®, SecureLap®, SolarSpan®, SolarLap® are trademarks of Metecno Pty Ltd, BlueScope, COLORBOND<sup>®</sup>, Intramax<sup>TM</sup> and colour names are trademarks of BlueScope Steel Limited. The colours shown in this publication have been reproduced to represent actual product colours as accurately as possible. However, given printing limitations, we recommend checking your chosen colour against an actual sample before placing orders. This advice is of a general nature only. Designers must provide for adequate structural performance and other Building Code requirements. This information is subject to change. Refer to Bondor® website for latest version. Consult Bondor® for your application. BON0126 Tech Data Sheet - Equideck v52 31/05/2023

## **Technical Data Sheet**



## equitilt **EPS-FR**

## **Technical Data Sheet**

Version 8 Current as of: 31/05/23

## equitilt **EPS-FR**

# Joint **Profiles** Plain Ribbed Satinline Shadowline Series 600 Shadowline Series 1200 Dimensions

1200mm cover width

	Bondor <sup>®</sup> National N
BRISBANE / EXPORT	MELBOURNE
103 Ingram Road	6 Dunmore Drive
Acacia Ridge QLD 4110	Truganina VIC 3029
T: 07 3323 8500	T: 03 8326 8000
F: 07 3323 8501	F: 03 8326 8099
PERTH	ADELAIDE
17 Gauge Circuit	70 – 72 Rundle Roa
Canning Vale WA 6155	Salisbury South SA 51
T: 08 9256 0600	T: 08 8282 5000
F: 08 9256 0620	F: 08 8282 5099
To connect to your neare	st Bondor <sup>®</sup> branch simply call 1

Metecno Pty Limited. ABN 44 096 402 934. The manufacturer reserves the right to change the specification without notice. Bondor®, BondorPanel®, CoolRoof®, DesignerWall®, EconoClad®, Equideck®, Equitilt®, Equitilt FlameGuard®, Equitilt FlameGuard® Plus, InsulLiving®, InsulRoof®, InsulWall®, LuxeWall®, Metecno®, MetecnoInspire®, MetecnoKasset®, MetecnoPanel®, MetecnoSpan®, MetecnoTherm®, SecureLap®, SolarSpan®, SolarLap® are trademarks of Metecno Pty Ltd. BlueScope, COLORBOND<sup>©</sup> Intramax™ and colour names are trademarks of BlueScope Steel Limited. The colours shown in this publication have been reproduced to represent actual product colours as accurately as possible. However, given printing limitations, we recommend checking your chosen colour against an actual sample before placing orders. This advice is of a general nature only. Designers must provide for adequate Structural performance and other Building Code requirements. This information is subject to change. Refer to Bondor® website for latest version. Consult Bondor® for your application. B0N0126 Tech Data Sheets - Equitiit v8 31/05/2023

## **Product Description**

Equitilt® EPS-FR is an architectural walling panel system installed in a vertical or horizontal orientation that combines functionality with creative expression. Equitilt® is offered in a variety of metallic or standard COLORBOND® colours that can be mixed with surface profiles to deliver a stunning finish to a building's exterior and interior.

Panel Properties							
Panel Thickness (mm)	50	75	100	125	150	200	250
Typical Mass (kg/m <sup>2</sup> ) based on 0.7/0.6mm skins	12.0	12.4	12.8	13.2	13.5	14.2	14.9
SL Grade Declared $\lambda$ (W/m.K) at 23°C	0.042	0.042	0.042	0.042	0.042	0.042	0.042
SL Grade Declared R-value (m <sup>2</sup> K/W) at 23°C	1.20	1.80	2.40	3.00	3.60	4.85	6.05
SL Grade Total R-value (m <sup>2</sup> K/W) at 15°C (Winter)	1.41	2.04	2.66	3.28	3.91	5.16	6.41
SL Grade Total R-value (m²K/W) at 30°C (Summer)	1.34	1.94	2.53	3.13	3.72	4.91	6.09
Note: The Declared R-value is at 23°C in accordance with AS/NZS 4859.1:2018 & AS/NZS 4859							8.

## Span Table

NON-CYCLONIC REGION A&B (WALL APPLICATIONS ONLY)

SL Grade EPS-FR Core / 0.7mm External / 0.6mm Internal Steel Skins. Maximum uniformly distributed ultimate wind load (kPa) for the given span:

Single Span, wind pressure acting outwards										
Chan (mm)	Panel Thickness (mm)									
Span (mm)	50	75	100	125	150	200	250			
1500	4.27	6.40	8.53	10.67	12.80	17.07	21.33			
2700	2.01	3.21	4.27	5.33	6.40	8.52	10.62			
3900	1.03	1.54	2.05	2.56	3.07	4.08	5.10			
5100	0.58	0.90	1.20	1.50	1.79	2.39	2.98			
6300	0.35	0.59	0.78	0.98	1.17	1.56	1.95			
7500	-	0.42	0.55	0.69	0.83	1.10	1.38			
8700	-	0.31	0.41	0.51	0.62	0.82	1.02			

	Multi Span, wind pressure acting outwards										
	Span (mm)	Panel Thickness (mm)									
		50	75	100	125	150	200	250			
	1500	3.41	5.12	6.83	8.53	10.24	12.53	12.53			
	2700	1.90	2.84	3.79	4.74	5.69	6.96	6.96			
	3900	1.03	1.54	2.05	2.56	3.07	4.08	4.82			
	5100	0.60	0.90	1.20	1.50	1.79	2.39	2.98			
	6300	0.40	0.59	0.78	0.98	1.17	1.56	1.95			
	7500	0.28	0.42	0.55	0.69	0.83	1.10	1.38			
	8700	-	0.31	0.41	0.51	0.62	0.82	1.02			







Core	EPS-FR (Expanded Polystyrene with fire retardant)
Width (cover mm)	1200, 900 (non-std)
Thickness (mm)	50, 75, 100, 125, 150, 200, 250; non-std options available
Length	Up to 16m (check for availability)
External Material	0.6mm, 0.7mm G300 COLORBOND® steel
External Finishes	Plain, Ribbed, Satinline, Shadowline Series 600/1200
Exterior Colour Options	Standard & Non-Standard colours. Check for availability.
Internal Material	0.6mm, 0.7mm G300 COLORBOND® steel
Internal Finishes	Plain, Ribbed, Satinline, Shadowline Series 600/1200
Interior Colour Options	Standard & Non-Standard colours. Check for availability.
Paint System	AS/NZS 2728 & AS 1397
Acoustic Properties	Rw 24 - 25 depending on thickness
Material Group Numbers	Group 1 & 2
Bushfire Attack Level	BAL-40 (All exposed core to be covered with flashing)
Fire Hazard Properties	AS/NZS 1530.3
Ignitability Index	0
Spread of Flame Index	0
Heat Evolved Index	0
Smoke Index	2-3
SMOGRA <sub>BC</sub>	< 100

a. AS 5637.1 / AS ISO 9705 - BCA Group Number

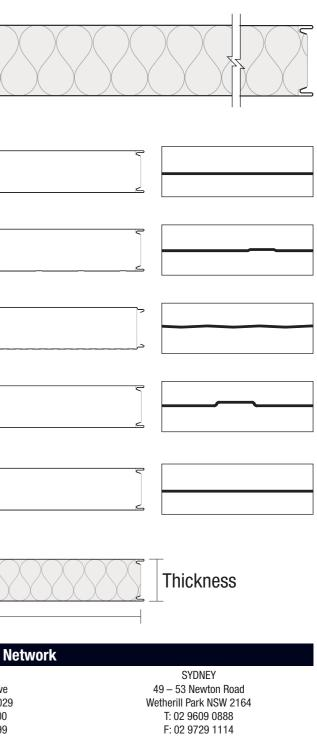
Equitilt® EPS-FR steel skinned insulated building panels conform to the requirements of the BCA Specification as either Group 2 or Group 1 depending on panel thickness and construction details. Refer Bondor<sup>®</sup> for more information

The technical information contained in this document cover a breadth of applications where Equitilt® may be used, which may be outside the scope of our Codemark certificate. Data specific to CodeMark certification can be found on Equitite®'s CoC CM40104.

#### SPAN TABLE NOTES:

- Extended span tables including wind pressure acting inwards are also available. Refer Bondor<sup>®</sup>. Fixing with min. 4x 14g tek screws or 2x mushroom head bolts per panel are required. Concealed fixings is available. Refer Bondor<sup>®</sup>.
- Pressures specified are for wind gusts only per AS/NZS 1170.2.
   Deflection limit of span/150 applies, and in accordance with Serviceability Limit State criteria per AS/NZS 1170.0 - TABLE C1. Bondor<sup>®</sup> tests comply with details outlined in AS 4040.0, AS 4040.1, AS 4040.2, AS 4040.3, AS 1562.1 and AS/NZS 1170.1.

## **Technical Data Sheet**



bad 5106

LAUNCESTON 7 Connector Park Drive Kings Meadows TAS 7249 T: 03 6335 8500 F: 03 6335 8544

1300 300 099 or visit www.bondor.com.au



# equitilt-flameguard

**Technical Data Sheet** 

Version 55 Current as of: 19/04/24

## **Product Description**

Equitilt<sup>®</sup> FlameGuard<sup>®</sup> is a non-combustible architectural walling panel system manufactured with a mineral wool fibre core material. Equitilt<sup>®</sup> FlameGuard<sup>®</sup> is FM Approved to FM 4880 No Height Restriction. Equitilt<sup>®</sup> FlameGuard<sup>®</sup> Plus is FM Approved to FM 4880 & FM 4881 No Height Restriction. These panels are recommended to be used where improved fire performance is required for insurance purposes in walling applications.

Panel Properties									
	Flame	Guard®	FlameGuard <sup>®</sup> Plus						
Panel Thickness (mm)	50	75	100	150					
Typical Mass (kg/m <sup>2</sup> ) based on 0.6/0.6mm skins	15.6	18.1	20.6	25.6					
Declared $\lambda$ (W/m.K) at 23°C	0.037	0.037	0.037	0.037					
Declared R-value (m <sup>2</sup> K/W) at 23°C	1.36	2.04	2.72	4.09					
Total R-value (m <sup>2</sup> K/W) at 15°C (Winter)	1.58	2.29	3.00	4.41					
Total R-value (m <sup>2</sup> K/W) at 30°C (Summer)	1.48	2.13	2.79	4.11					
Note: The Declared R-value is at 23°C in accordance with AS/NZS 4859.1:2018 & AS/NZS 4859.2:2018.									
Max. Lengths for Standard Supply									

Max Panel Length (m)	5	7	9	11 (Special Order)

#### Span Table

NON-CYCLONIC REGION A&B (WALL APPLICATIONS ONLY) Mineral Wool Core / 0.6mm Steel Skins. Maximum uniformly distributed ultimate wind load (kPa) for the given span:

Single Span, wind pressure acting inwards/outwards						
		Panel Thickness (mm)				
	Flame	Guard®	FlameGuard <sup>®</sup> Plus			
Span (mm)	50	75	100	150		
1500	1.88	2.81	3.75	5.63		
2700	1.04	1.56	2.08	3.13		
3900	0.72	1.08	1.44	2.16		
5100	0.49	0.78	1.04	1.56		
6300	0.30	0.51	0.68	1.02		

#### Multi-span, wind pressure acting inwards/outwards

	Panel Thickness (mm)				
	Flame	Guard®	FlameGuard <sup>®</sup> Plus		
Span (mm)	50	75	100	150	
1500	1.50	2.25	3.00	4.50	
2700	0.83	1.25	1.67	2.50	
3900	0.58	0.87	1.15	1.73	
5100	0.44	0.66	0.88	1.32	
6300	0.34	0.51	0.68	1.02	

## \* Refer Notes 1 - 4.

#### Span Table

INTERNAL APPLICATIONS

inside Buildings				
	Panel Thickness (mm)			
(non (mm)	FlameGuard®		FlameGuard <sup>®</sup> Plus	
Span (mm)	50	75	100	150
Walls (Non-Load Bearing)	6000	7200	8400	10000
Ceilings	2300	3400	4500	4500
* Refer Notes 3 - 9.	-			

#### FlameGuard<sup>®</sup> Plus FRL Systems Vertical Walls

	Panel Thickness (mm)				
	100	100	100	150	150
Maximum FRL	-/30/30	-/60/60	-/90/90	-/60/60	-/180/180

#### FlameGuard<sup>®</sup> Plus FRL Systems Horizontal Walls

 Maximum FRL
 -/60/60
 -/90/90
 -/120/120

 Bondor® provide a variety of FRL construction and fixing options. Refer to Bondor® for maximum span and up-to-date construction details.
 -/120/120





Core	MW (Mineral Wool)
Width (cover mm)	1200, 1140**, 900**
Thickness (mm)	FlameGuard®: 50, 75 FlameGuard® Plus: 100, 150
Length	Up to 11m (check for availability)
External Material	0.6mm, 0.7mm G300 COLORBOND® steel
External Finishes	Plain, Ribbed, Satinline, Shadowline Series 600/1200
Exterior Colour Options	Standard & Non-Standard colours. Check for availability.
Internal Material	0.6mm, 0.7mm G300 COLORBOND® steel
Internal Finishes	Plain, Ribbed, Satinline, Shadowline Series 600/1200
Interior Colour Options	COLORBOND <sup>®</sup> Intramax <sup>™</sup>
Paint System	AS/NZS 2728 & AS 1397
Acoustic Properties	Rw 28 - 30 depending on thickness
Material Group Numbers	Group 1 & 2
Bushfire Attack Level	FlameGuard <sup>®</sup> : BAL-40 FlameGuard <sup>®</sup> Plus: BAL-FZ (All exposed core to be covered with flashing)
FM Approval	FlameGuard®: 4880 FlameGuard® Plus: 4880 & 4881
Environmental	Zero Ozone Depleting Potential (ODP)
Combustibility	AS 1530.1 Non-combustible
Fire hazard properties	AS/NZS 1530.3
Ignitability Index	0
Spread of Flame Index	0
Heat Evolved Index	0
Smoke Index	3
SMOGRA <sub>rc</sub>	< 100

 $^{\star\star}$  Contact a local Bondor representative to discuss minimum order quantities for non-standard widths.

The technical information contained in this document cover a breadth of applications where Equitilt FlameGuard® may be used, which may be outside the scope of our Codemark certificate. Data specific to CodeMark certification can be found on Equitilt FlameGuard®'s CoC CM40149.

#### SPAN TABLE NOTES:

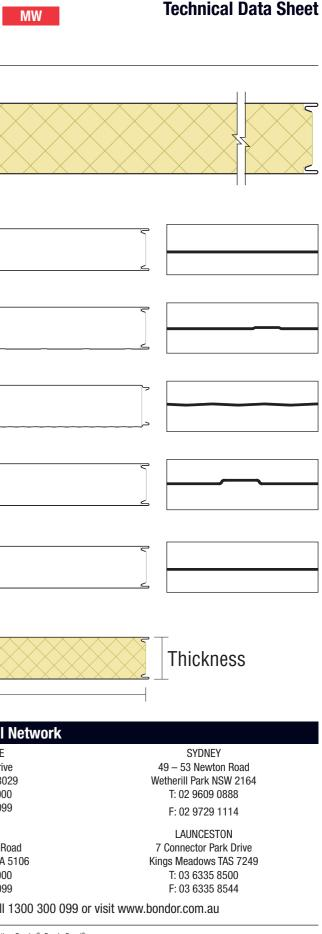
- 1. Extended span tables including wind pressure acting inwards are also available. Refer Bondor®.
- Fixing with min. 2x 14g tek screws or 1x mushroom head bolts per panel are required.
   Pressures specified are for wind gusts only per AS/NZS 1170.2.
   Deflection limit of span/150 applies, and in accordance with Serviceability Limit State
- Detection minutes span is applies, and maccolumne with Serviceability Limit criteria per AS/NZS 1170.0 - TABLE C1.
   This span table does not apply to cold store enclosure.
- For ceilings, fixing with min. 4x 14g tek screws or 2x mushroom head bolts at each line of support per panel are required.
- 7. For ceilings, self weight of the panel has been allowed for, plus an allowance of up to 10kg/m<sup>2</sup> for light duty fittings (lights, etc.). No other dead loads permitted.
- Non-trafficable maintenance access (concentrated load) of 110kg on any one panel has been allowed for.
- Distributed live load of 0.25kPa (as per AS/NZS 1170.1) has been allowed for. Bondor<sup>®</sup> tests comply with details outlined in AS 4040.0, AS 4040.1, AS 4040.2, AS 4040.3, AS 1562.1 and AS/NZS 1170.1.

# equitilt-flameguard

Joint	
Profiles	
	Plain
	Ribbed
2	
	Satinline
	Shadowline Series 600
	Shadowline Series 1200
Dimensions	
4.XXXXXXXXX 	—1200mm cover width—
	Bondor <sup>®</sup> Nationa
BRISBANE / EXPORT 103 Ingram Road Acacia Ridge QLD 411 T: 07 3323 8500 F: 07 3323 8501	MELBOURN 6 Dunmore Dr
PERTH 17 Gauge Circuit Canning Vale WA 615 T: 08 9256 0600 F: 08 9256 0620	ADELAIDE 70 – 72 Rundle 5 Salisbury South S/ T: 08 8282 50 F: 08 8282 50

To connect to your nearest Bondor<sup>®</sup> branch simply call 1300 300 099 or visit www.bondor.com.au

Metecno Pty Limited. ABN 44 096 402 934. The manufacturer reserves the right to change the specification without notice. Bondor<sup>®</sup>, BondorPanel<sup>®</sup>, CoolRoof<sup>®</sup>, DesignerWall<sup>®</sup>, EconoClad<sup>®</sup>, Equidtek<sup>®</sup>, Equidtit<sup>®</sup>, Equidtit<sup>®</sup>, Equidtit<sup>®</sup>, Equidtit<sup>®</sup>, Equidtit<sup>®</sup>, Equidtex<sup>®</sup>, Equidtex<sup>®</sup>, BetternoSpan<sup>®</sup>, MetecnoSpan<sup>®</sup>, MetecnoSpan<sup>®</sup>, MetecnoSpan<sup>®</sup>, SecureLap<sup>®</sup>, SolarLap<sup>®</sup> are trademarks of Metecno Pty Ltd. BlueScope, COLORBOND<sup>®</sup> Intramax<sup>®</sup> and colour names are trademarks of BlueScope Steel Limited. The colours shown in this publication have been reproduced to represent actual product colours as accurately as possible. However, given printing limitations, we recommend checking your chosen colour against an actual sample before placing orders. This advice is of a general nature only. Designers must provide for adequate structural performance and other Building Code requirements. This information is subject to change. Refer to Bondor<sup>®</sup> to Bondor<sup>®</sup> to your application. BN0126 Tech Data Sheets - Equiliti Flameguard Plus v55 19/04/2024



Leaders in Thermal & Architectural Building Solutions

BO

# insulroof<sup>®</sup>



## **Technical Data Sheet**

Version 20 Current as of: 31/05/23





## **Product Description**

 $\mathsf{InsulRoof}^{\circledast}$  is a long-spanning insulated roof panel that features a corrugated roof profile and a pre-finished steel ceiling lining encased in Bondor's new proprietary dual layered insulating core technology comprising of EPS-FR and PUR.

This all-in-one roofing solution is manufactured using Australian-made BlueScope® COLORBOND® steel for durability and is ideal for a variety of applications including housing, multi-residential, commercial and industrial roofing applications where a corrugated roof profile is desired.

SupaCore® is a proprietary and world-first insulating core technology developed by Bondor® to deliver dual layers of high performance insulation and bonding strength.

Panel Properties						
Panel Thickness (mm)	50	75	100	125	150	200
Typical Mass (kg/m <sup>2</sup> )	11.6	11.9	12.3	12.6	13.0	13.7
SL Grade Declared $\lambda$ (W/m.K) at 23°C	0.042	0.042	0.042	0.042	0.042	0.042
SL Grade Declared R-value (m <sup>2</sup> K/W) at 23°C	1.40	2.00	2.60	3.20	3.80	5.05
SL Grade Total R-value (m <sup>2</sup> K/W) at 15°C (Winter)	1.61	2.23	2.85	3.48	4.10	5.35
SL Grade Total R-value (m <sup>2</sup> K/W) at 30°C (Summer)	1.58	2.17	2.77	3.36	3.96	5.14

Note: The Declared R-value is at 23°C in accordance with AS/NZS 4859.1:2018 & AS/NZS 4859.2:2018.

## Span Table

NON-CYCLONIC REGION A&B (ROOF APPLICATIONS ONLY)

SL Grade EPS-FR Core / 0.42 Hi-tensile External / 0.6mm Internal Steel Skins. Maximum uniformly distributed ultimate wind load (kPa) for the given span:

Single Span, wi	ind pressure	nd pressure acting outwards						
Span (mm)		Panel Thickness (mm)						
Span (mm)	50	75	100	125	150	200		
1500	4.76	6.32	8.52	9.28	11.17	15.48		
2700	2.69	3.11	4.27	5.46	6.66	9.09		
3900	1.42	1.83	2.57	3.14	3.72	4.86		
5100	-	-	1.55	1.88	2.22	2.89		
6300	-	-	1.05	1.27	1.49	1.93		
7500	-	-	-	0.93	1.08	1.40		
8700	-	-	-	-	0.83	1.07		

	Multi-span, win	vind pressure acting outwards							
	Span (mm)	Panel Thickness (mm)							
		50	75	100	125	150	200		
	1500	3.83	5.70	7.57	9.43	10.09	10.10		
	2700	2.17	3.21	4.25	5.28	5.65	5.66		
	3900	1.53	2.25	2.97	3.69	3.94	3.95		
	5100	-	-	2.01	2.45	2.89	3.05		
	6300	-	-	1.35	1.64	1.93	2.49		
	7500	-	-	-	1.19	1.39	1.80		
	8700	-	-	-	-	-	1.37		



Core	EPS-FR (Expanded Polystyrene with fire retardant) PUR (Polyurethane Foam)
Width (cover mm)	1000
Thickness (mm)	50, 75, 100, 125, 150, 200
Length	Up to 12m (check for availability)
External Material	0.42mm G550 COLORBOND® steel
External Finishes	Corrugated
Exterior Colour Options	Classic Cream <sup>™</sup> , Surfmist <sup>®</sup> , Paperbark <sup>®</sup> , Shale Grey <sup>™</sup> , Dune <sup>®</sup> , Pale Eucalypt <sup>®</sup> , Manor Red <sup>®</sup> **, Basalt <sup>®</sup> ^, Woodland Grey <sup>®</sup> ^**, Zincalume <sup>™</sup>
Internal Material	0.6mm G300 COLORBOND® steel
Internal Finishes	Plain, VJ
Interior Colour Options	Classic Cream <sup>™</sup> , Surfmist <sup>®</sup>
Pitch	5 degree minimum
Paint System	AS/NZS 2728 & AS 1397
Acoustic Properties	Rw 23 - 24 depending on thickness
Material Group Numbers	Group 1 & 2
Bushfire Attack Level	BAL-40 (All exposed core to be covered with flashing)
Fire Hazard Properties	AS/NZS 1530.3
Ignitability Index	0
Spread of Flame Index	0
Heat Evolved Index	0
Smoke Index	1
SMOGRA <sub>RC</sub>	< 100

\*\* Limited availability.

^ Darker colours warranted for use in limited regions. Check with your local InsulRoof® dealer for more information

The technical information contained in this document cover a breadth of applications where  $\mathsf{InsulRoof}^{\scriptscriptstyle \otimes}$  may be used, which may be outside the scope of our Codemark certificate. Data specific to CodeMark certification can be found on InsulRoof®'s CoC CM40235.

SPAN TABLE NOTES:

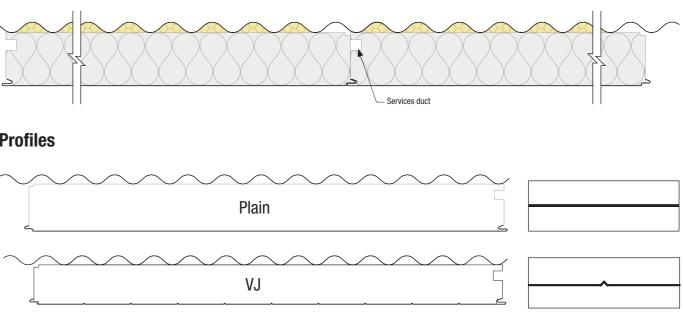
1. Extended span tables including Region C&D, single span and multi-span wind pressure acting inwards are also available. Refer Bondor®.

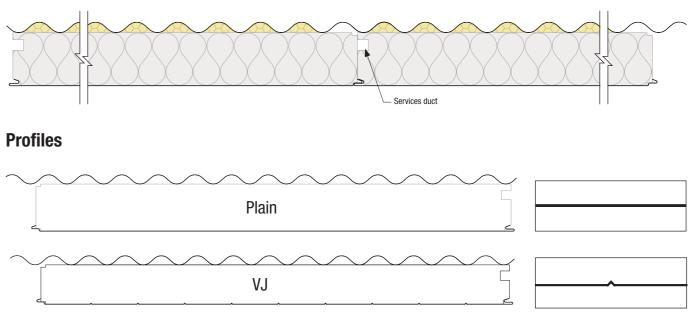
- 2. Fixing with 4x 14g tek screws (or equivalent) per panel at minimum every 3rd corrugation are required. Boxes shaded grey indicate fixings to be 7x 14g tek screws (or equivalent) per panel at minimum every 2nd corrugation.
- 3. Pressures specified are for wind gusts only per AS/NZS 1170.2. Deflection limit of span/150 applies, and in accordance with Serviceability Limit State criteria per AS/NZS 1170.0 - TABLE C1.
- 5. Self weight of the panel has been allowed for, plus an allowance of up to 25kg/m<sup>2</sup> for light duty fittings (lights, etc.). No other dead loads permitted.

6. Non-trafficable maintenance access (concentrated load) of 140kg on any span has been allowed for

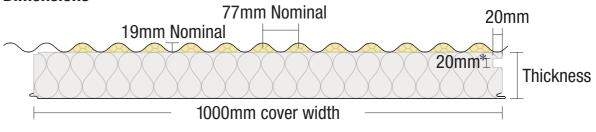
7. Distributed live load of 0.25kPa (as per AS/NZS 1170.1) has been allowed for. Bondor® tests comply with details outlined in AS 4040.0, AS 4040.1, AS 4040.2, AS 4040.3, AS 1562.1 and AS/NZS 1170.1.











\* Services ducts 30x30mm are available for panel thicknesses 150-200mm

	Bondor <sup>®</sup> National N
BRISBANE / EXPORT	MELBOURNE
103 Ingram Road	6 Dunmore Drive
Acacia Ridge QLD 4110	Truganina VIC 3029
T: 07 3323 8500	T: 03 8326 8000
F: 07 3323 8501	F: 03 8326 8099
PERTH	ADELAIDE
17 Gauge Circuit	70 – 72 Rundle Roa
Canning Vale WA 6155	Salisbury South SA 51
T: 08 9256 0600	T: 08 8282 5000
F: 08 9256 0620	F: 08 8282 5099
To connect to your neares	st Bondor® branch simply call 13

Metecno Pty Limited. ABN 44 096 402 934. The manufacturer reserves the right to change the specification without notice. Bondor<sup>®</sup>, BondorPanel<sup>®</sup> CoolRoof<sup>®</sup>, DesignerWall<sup>®</sup>, EconoClad<sup>®</sup>, Equideck<sup>®</sup>, Equitite<sup>®</sup>, Equite<sup>®</sup>, Equi LuxeWall<sup>®</sup>, Metecno<sup>®</sup>, Metecnolnspir<sup>®</sup>, Metecnolaset<sup>®</sup>, Metecnol<sup>®</sup>ane<sup>®</sup>, Metecnol<sup>®</sup>ane<sup>®</sup>, SolarAgan<sup>®</sup>, S in this publication have been reproduced to represent actual product colours as accurately as possible. However, given printing limitations, we recommen checking your chosen colour against an actual sample before placing orders. This advice is of a general nature only. Designers must provide for adequate structural performance and other Building Code requirements. This information is subject to change. Refer to Bondor® website for latest version. Consult Bondor® for your application. BON0126 Tech Data Sheets v20 31/05/2023



#### letwork

ad 5106

SYDNEY 49 - 53 Newton Road Wetherill Park NSW 2164 T: 02 9609 0888 F: 02 9729 1114

LAUNCESTON 7 Connector Park Drive Kings Meadows TAS 7249 T: 03 6335 8500 F: 03 6335 8544

300 300 099 or visit www.bondor.com.au



# insulwall<sup>®</sup>



**Technical Data Sheet** 

Version 47 Current as of: 31/05/23

# insulwall<sup>®</sup>



# Joint Rebated joint for flush finish **Profiles** 90mm 140mm Dimensions

1200mm cover width

	Bondor <sup>®</sup> National N
BRISBANE / EXPORT	MELBOURNE
103 Ingram Road	6 Dunmore Drive
Acacia Ridge QLD 4110	Truganina VIC 3029
T: 07 3323 8500	T: 03 8326 8000
F: 07 3323 8501	F: 03 8326 8099
PERTH	ADELAIDE
17 Gauge Circuit	70 – 72 Rundle Road
Canning Vale WA 6155	Salisbury South SA 51
T: 08 9256 0600	T: 08 8282 5000
F: 08 9256 0620	F: 08 8282 5099
To connect to your neares	st Bondor® branch simply call 13

Metecno Pty Limited. ABN 44 096 402 934. The manufacturer reserves the right to change the specification without notice. Bondor®, BondorPanel®, CoolRoof®, DesignerWall®, EconoClad®, Equideck®, Equitilt®, Equitilt FlameGuard®, Equitilt FlameGuard® Plus, InsulLiving®, InsulRoof®, InsulWall® LuxeWall®, Metecno®, Metecnolnspire®, MetecnoKasset®, MetecnoPanel®, MetecnoSpan®, MetecnoThern®, SecureLap®, SolarSpan®, SolarLap® are trademarks of Metecno Pty Ltd. BlueScope, COLORBOND® Intramax™ and colour names are trademarks of BlueScope Steel Limited. The colours shown in this publication have been reproduced to represent actual product colours as accurately as possible. However, given printing limitations, we recommend checking your chosen colour against an actual sample before placing orders. This advice is of a general nature only. Designers must provide for adequate structural performance and other Building Code requirements. This information is subject to change. Refer to Bondor® website for latest version. Consult Bondor® for your application. BON0126 Tech Data Sheets - Insulwall v47 31/05/23

## **Product Description**

InsulWall® is a lightweight and structural insulated panel made from EPS-FR that is lined with a unique BlueScope® primed steel ready for third party coating systems such as a Dulux® Wash & Wear painted interiors and Dulux® Acratex® acrylic-render coated exteriors. InsulWall<sup>®</sup> is purpose designed to suit commercial applications as well as the residential housing, modular and renovation market. InsulWall® is available in thicknesses to suit 90mm interior walls and 140mm exterior walls and is available for use with the NCC CodeMark accredited InsulLiving® building system.

Panel Properties		
Panel Thickness (mm)	90	140
Typical Mass (kg/m <sup>2</sup> )	11.8	12.5
SL Grade Declared $\lambda$ (W/m.K) at 23°C	0.042	0.042
SL Grade Declared R-value (m <sup>2</sup> K/W) at 23°C	2.15	3.40
SL Grade Total R-value (m <sup>2</sup> K/W) at 15 <sup>o</sup> C (Winter)	2.41	3.66
SL Grade Total R-value (m <sup>2</sup> K/W) at 30°C (Summer)	2.29	3.48
Note: The Declared R-value is at 23°C in accordance with AS/NZ	2S 4859.1:2018 & AS/N2	ZS 4859.2:2018.

## Span Table

NON-CYCLONIC REGION A&B (WALL APPLICATIONS ONLY) SL Grade EPS-FR Core / 0.6mm Steel Skins.

### Maximum wall height / span (mr

Wind Class	Span (mm)
N2	5400
N3	4200
N4	3600

## Span Table

CYCLONIC REGION A&B (WALL APPLICATIONS ONLY)

SL Grade EPS-FR Core / 0.6mm Steel Skins.

Maximum wall height / span (mm):	
Wind Class	Span (mm)
C1	3600
C2	3000







Core	EPS-FR (Expanded Polystyrene with fire retardant)
Width (cover mm)	1200
Thickness (mm)	90, 140
Length	Up to 16m (check for availability)
External Material	0.6mm G300 prime coated BlueScope® steel
External Finishes	Plain
Exterior Colour Options	External coating should strictly follow Dulux <sup>®</sup> DuSpec Specification. Dulux <sup>®</sup> Acratex <sup>®</sup> Coventry Coarse.
Internal Material	0.6mm G300 prime coated BlueScope <sup>®</sup> steel
Internal Finishes	Plain
Interior Colour Options	Internal coating should strictly follow Dulux <sup>®</sup> DuSpec Specification. Broad walls - Dulux <sup>®</sup> Wash & Wear 101 Adv L/G. Kitchens - Dulux <sup>®</sup> Wash & Wear Kitchen. Bathrooms - Dulux <sup>®</sup> Wash & Wear Bathroom L/G for wet areas
Paint System	AS/NZS 2728 & AS 1397
Acoustic Properties	Rw 24 - 25 depending on thickness
Bushfire Attack Level	BAL-40 (All exposed core to be covered with flashing)
Fire hazard properties	AS/NZS 1530.3
Ignitability Index	0
Spread of Flame Index	0
Heat Evolved Index	0
Smoke Index	2-3
SMOGRA <sub>RC</sub>	< 100

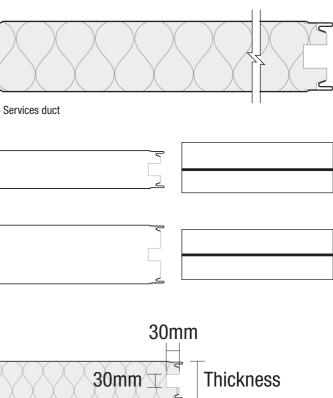
The technical information contained in this document cover a breadth of applications where  $\ensuremath{\mathsf{InsulWall}}\xspace^\circ$  may be used, which may be outside the scope of our Codemark certificate. Data specific to CodeMark certification can be found on InsulWall®'s CoC CM40033.

SPAN TABLE NOTES:

1. Wind speeds and coefficients based on AS 4055 - Wind Loads for Housing. 2. Serviceability deflection limit of span/150 has been allowed for.

- 3. Further information is available in the Technical Manual including: bracing capacity, axial
- load, support of cupboards and bracket loading.

## **Technical Data Sheet**



#### letwork

ad 5106

SYDNEY 49 - 53 Newton Road Wetherill Park NSW 2164 T: 02 9609 0888 F: 02 9729 1114

LAUNCESTON 7 Connector Park Drive Kings Meadows TAS 7249 T: 03 6335 8500 F: 03 6335 8544

300 300 099 or visit www.bondor.com.au







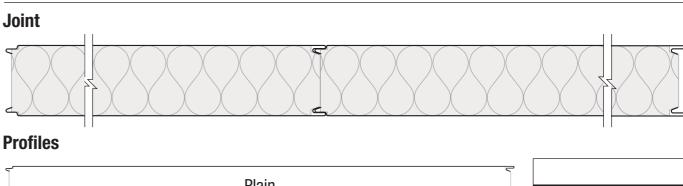
Version 13 Current as of: 07/03/24

6

BAL40

## luxewall

EPS-FR



Plain

### Dimensions





	Bondor <sup>®</sup> National N
BRISBANE / EXPORT	MELBOURNE
103 Ingram Road	6 Dunmore Drive
Acacia Ridge QLD 4110	Truganina VIC 302
T: 07 3323 8500	T: 03 8326 8000
F: 07 3323 8501	F: 03 8326 8099
PERTH	ADELAIDE
17 Gauge Circuit	70 – 72 Rundle Roa
Canning Vale WA 6155	Salisbury South SA 5
T: 08 9256 0600	T: 08 8282 5000
F: 08 9256 0620	F: 08 8282 5099
To connect to your nearest	Bondor <sup>®</sup> branch simply call 1

Metecno Pty Limited. ABN 44 096 402 934. The manufacturer reserves the right to change the specification without notice. Bondor®, BondorPanel®, CoolRoof®, DesignerWall®, EconoClad®, Equideck®, Equitilt®, Equitilt FlameGuard®, Equitilt FlameGuard® Plus, InsulLiving®, InsulRoof®, InsulWall® LuxeWall®, Metecno®, Metecnolnspire®, MetecnoKasset®, MetecnoPanel®, MetecnoSpan®, MetecnoTherm®, SecureLap®, SolarSpan®, SolarLap® are trademarks of Metecno Pty Ltd. BlueScope, COLORBOND®, Intramax<sup>™</sup> and colour names are trademarks of BlueScope Steel Limited. The colours shown in this publication have been reproduced to represent actual product colours as accurately as possible. However, given printing limitations, we recommend checking your chosen colour against an actual sample before placing orders. This advice is of a general nature only. Designers must provide for adequate structural performance and other Building Code requirements. This information is subject to change. Refer to Bondor® website for latest version. Consult Bondor® for your application. BON0126 Tech Data Sheets - LuxeWall v13 07/03/24

LuxeWall® is a modern, lightweight residential wall cladding solution developed with a concealed fixing system to fasten to timber and metal stud wall framing. The system uses architectural steel faced insulated wall cladding conceal fixed in a vertical orientation. LuxeWall® is available in standard wall thicknesses of 50mm & 75mm (Note: 90 to 200mm wall thicknesses are available via special order).

LuxeWall <sup>®</sup> (EPS) Thermal Performance Total R-Value (m <sup>2</sup> K/W)							l)		
Framing		Timber	Framing		Steel Framing				
LuxeWall <sup>®</sup> Panel Thickness	50r	50mm 75mm 50mm		nm	75r	nm			
	Summer	Winter	Summer	Winter	Summer	Winter	Summer	Winter	
System 1	1.78	1.88	2.37	2.51	1.72	1.82	2.31	2.44	
System 2	2.88	3.08	3.48	3.71	2.77	2.96	3.39	3.62	
System 3	3.31	3.54	3.91	4.18	3.13	3.36	3.77	4.03	

Notes:

System 1: LuxeWall® SL Grade & 10mm Plasterboard System 2: LuxeWall® SL Grade with R1.5 Batts & 10mm Plasterboard

System 3: LuxeWall® SL Grade with R2.0 Batts & 10mm Plasterboard

For 13mm Plasterboard add 0.02 to above Total R-value. For 16mm Plasterboard add 0.04 to above Total R-value.

Calculations based on AS/NZS 4859.1:2018 & AS/NZS 4859.2:2018. Mean temperatures: Summer: 30°C, Winter: 15°C.



Core	EPS-FR with CorePlus®
Width (cover mm)	1200, 900^
Thickness (mm)	50, 75 (other thicknesses available on request)
Length	Up to 6.5m (check for availability)
External Material	BlueScope <sup>®</sup> COLORBOND <sup>®</sup> Steel 0.6mm G300
External Finishes	Plain, VJ <sup>^</sup>
Exterior Colour Options	Metallic Cosmic <sup>®</sup> , Metallic Astro <sup>®</sup> , Matt Basalt <sup>®</sup> , Matt Surfmist <sup>®</sup>
Internal Material	BlueScope <sup>®</sup> COLORBOND <sup>®</sup> Steel 0.6mm G300 with HygienePlus <sup>®</sup>
Internal Finishes	Plain
Interior Colour Options	Surfmist
Paint System	AS/NZS 2728 & AS 1397
Acoustic Properties	Rw 35, 40 (EPS), *depending on construction
Material Group Numbers	Group 1
Bushfire Attack Level	BAL-40 (All exposed core to be covered with flashing)
Fire Hazard Properties	AS/NZS 1530.3
Ignitability Index	0
Spread of Flame Index	0
Heat Evolved Index	0
Smoke Index	2-3
SMOGRA	< 100

^ Available on request. \* Contact Bondor<sup>®</sup> for construction details required.

The technical information contained in this document cover a breadth of applications where LuxeWall® may be used, which may be outside the scope of our CodeMark certificate. Data specific to CodeMark certification can be found on LuxeWall®'s CoC CM40203. SPAN TABLE NOTES:

- Batten spacing based on fixing strength and LuxeWall<sup>®</sup> span.
- Batten must be checked separately for spans. Wind speeds and coefficients based on AS 4055 Wind Loads for Housing.

- Wind species and coefficients based on R3 4055 Wind Loads for Housing. Wall pressure coefficients based on R0 Housing assumptions: a) External Pressure Building has no dominant openings and more than one permeable wall or is effectively sealed. Cpi = +0.2, -0.3c) Local Pressure k = 2.0 for negative wall pressure within 1200mm of corners d) Combination Factor Kc = 0.9
- e) Wall away from corner Cfig = +0.9, -0.765, Wall within 1200mm of corner Cfig = -1.35Serviceability deflection limit of span/150 has been allowed for.
- Top Hat Battens require 2 fixings per stud and LuxeWall® fixed at 300mm centres. M6 RoofZips to be used to fix battens into LuxeWall® modules.

Span Table												
	Ultimate Wind Pres	Ultimate Wind Pressure (kPa)		Number of Top Hats Battens per Panel								
M/in d			Wall Height (Panel length in vertical orientation) (mm)									
Wind Classification	Away from	Within 1200mm of	≤240		≤2400 ≤2700		≤3000		≤3300		≤6500	
Glassification	corners		corners	Panel Location		Panel L	Panel Location Panel Locat		ocation	Panel Location		Panel Location
	oomoro	Contoro	Typical	Corner	Typical	Corner	Typical	Corner	Typical	Corner	Typical	Corner
N1	+0.62, -0.53	-0.94	2	2	2	2	2	2	2	3	3	4
N2	+0.86, -0.74	-1.30	2	2	2	3	2	3	2	3	4	5
N3	+1.35, -1.16	-2.03	3	3	3	4	3	4	3	4	5	7
N4	+2.01, -1.72	-3.01	3	4	4	5	4	5	4	6	7	10

## **Technical Data Sheet**

#### letwork

29

bad 5106

SYDNEY 49 - 53 Newton Road Wetherill Park NSW 2164 T: 02 9609 0888 F: 02 9729 1114

LAUNCESTON 7 Connector Park Drive Kings Meadows TAS 7249 T: 03 6335 8500 F: 03 6335 8544

1300 300 099 or visit www.bondor.com.au



## luxewall-flameguard<sup>®</sup> MW

Colerbond

6 BALFZ

**Fire Rated System** 



### **Product Description**

LuxeWall FlameGuard® is an exceptional fire-rated architectural wall cladding and boundary wall system crafted with Mineral Wool core for unparallel safety and performance. LuxeWall FlameGuard® is the perfect choice for residential application requiring superior fire protection or zero lot line houses, knockdown-rebuilds and renovation. LuxeWall FlameGuard® isn't just limited to residential use, it's suitable for multi-residential and commercial application that demand a higher level of fire resistance, achieving an impressive 90-minute fire rating (FRL 90/90/90).

LuxeWall FlameGuard <sup>®</sup> (MW) Thermal Performance Total R-Value (m <sup>2</sup> K/W)									
Framing	Framing Timber Framing					Steel Framing			
LuxeWall FlameGuard® Panel Thickness	50r	nm	75mm		50mm		75mm		
	Summer	Winter	Summer	Winter	Summer	Winter	Summer	Winter	
System 1	1.80	1.91	2.42	2.55	1.75	1.85	2.35	2.49	
System 2	2.91	3.11	3.53	3.76	2.80	3.00	3.44	3.67	
System 3	3.34	3.57	3.96	4.22	3.16	3.39	3.82	4.08	

Notes

Ctondord Coop Tob

System 1: LuxeWall FlameGuard® & 10mm Plasterboard System 2: LuxeWall FlameGuard® with R1.5 Batts & 10mm Plasterboard

System 3: LuxeWall FlameGuard® with R2.0 Batts & 10mm Plasterboard

For 13mm Plasterboard add 0 02 to above Total R-value For 16mm Plasterboard add 0.04 to above Total R-value.

Calculations based on AS/NZS 4859.1:2018 & AS/NZS 4859.2:2018. Mean temperatures: Summer: 30°C, Winter: 15°C.

Core	MW (Mineral Wool)			
Width (cover mm)	1200, 900^			
Thickness (mm)	50, 75 (other thicknesses available on request)			
Length	Up to 6.5m (check for availability)			
External Material	BlueScope <sup>®</sup> COLORBOND <sup>®</sup> Steel 0.6mm G300			
External Finishes	Plain (other options available)^			
Exterior Colour Options	Standard, Matt & Metallic options available			
Internal Material	BlueScope <sup>®</sup> COLORBOND <sup>®</sup> Steel 0.6mm G300 with HygienePlus <sup>®</sup>			
Internal Finishes	Plain			
Interior Colour Options	Surfmist®			
Paint System	AS/NZS 2728 & AS 1397			
Acoustic Properties	Rw 40, 45* depending on construction			
Material Group Numbers	Group 1			
Bushfire Attack Level	BAL-FZ (All exposed core to be covered with flashing)			
Combustibility	AS 1530.1 Non-combustible			
Fire hazard properties	AS/NZS 1530.3			
Ignitability Index	0			
Spread of Flame Index	0			
Heat Evolved Index	0			
Smoke Index	2-3			
Fire Resistance	AS 1530.4 FRL 90/90/90			
Available on request. 20 tact Bondor <sup>®</sup> for construction details required. 20 tachtical information contained in this document wer a breadth of applications where LuxeWall ameGuard <sup>®</sup> may be used, which may be outside scope of our CodeMark certificate. Data specific CodeMark certification can be found on LuxeWall ameGrand <sup>®</sup> Soft. CMM0239	<ul> <li>a) External Pressure Cpe = +0.7, -0.65</li> <li>b) Internal Pressure - Building has no dominant openings and more than one permeable wall or is effectively sealed. Opi = +0.2, -0.3</li> <li>c) Local Pressure - kl = 2.0 for negative wall pressure within 1200mm of corners</li> <li>d) Combination Factor Kc = 0.9</li> </ul>			

FlameGuard®'s CoC CM40239. SPAN TABLE NOTES: 1. Batten spacing based on fixing strength, LuxeWall FlameGuard® span and FRL requirement for span to be < 1250mm.

2. Batten must be checked separately for spans. 3. Wind speeds and coefficients based on AS 4055 Wind Loads for Housing. 4. Wall pressure coefficients based on following

assumptions

a) External Pressure Cpe = +0.7, -0.65
<li>b) Internal Pressure - Building has no dominant</li>
openings and more than one permeable wall or is
effectively sealed. Cpi = +0.2, -0.3
<li>c) Local Pressure - kl = 2.0 for negative wall pressure</li>
within 1200mm of corners
<li>d) Combination Factor Kc = 0.9</li>
<li>e) Wall away from corner - Cfig = +0.9, -0.765, Wall</li>
within 1200mm of corner Cfig = -1.35
5. Serviceability deflection limit of span/150 has been
allowed for.
6. Top Hat Battens require 2 fixings per stud and LuxeWall
FlameGuard® fixed at 300mm centres.
<ol><li>M6 RoofZips to be used to fix battens into LuxeWall</li></ol>
FlameGuard® modules.
<ol><li>Maximum span between fixing points is 1250mm.</li></ol>
9. Maximum span at panel edge is 250mm.

**Technical Data Sheet** 

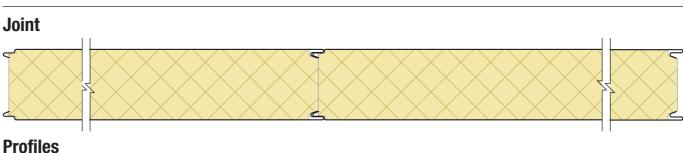
Version 9 Current as of: 16/04/24

	Stanuaru Span ia	able											
	Ultim	Ultimate Wind	d Pressure (kPa)				Number	of Top Hat	s Battens p	oer Panel			
			Away Within from 1200mm of corners corners		Wall Height (Panel length in vertical orientation) (mm)								
	Classification from			≤24	400	≤27	700	≤30	000	≤33	300	≤65	500
				Panel Location		Panel Location Panel		Panel L	Panel Location		Panel Location		Panel Location
				Typical	Corner	Typical	Corner	Typical	Corner	Typical	Corner	Typical	Corner
	N1	+0.62, -0.53	-0.94	2	2	2	2	2	2	2	3	3	4
	N2	+0.86, -0.74	-1.30	2	2	2	3	2	3	2	3	4	5
	N3	+1.35, -1.16	-2.03	3	3	3	4	3	4	3	4	5	7
	N4	+2.01, -1.72	-3.01	3	4	4	5	4	5	4	6	7	10

	Span Table (FRL	Applications)											
		Ultimate Wind	d Pressure (kPa)	Number of Top Hats Battens per Panel									
		Away Within from 1200mm of corners corners			Wall Height (Panel length in vertical orientation) (mm)								
	Wind Classification		≤24	400	≤27	700	≤3	000	≤33	300	≤65	500	
				Panel Location		Panel L	Panel Location Panel Location		ocation	Panel Location		Panel Location	
				Typical	Corner	Typical	Corner	Typical	Corner	Typical	Corner	Typical	Corner
	N1	+0.62, -0.53	-0.94	3	3	3	3	4	4	4	4	6	6
	N2	+0.86, -0.74	-1.30	3	3	3	3	4	4	4	4	6	6
	N3	+1.35, -1.16	-2.03	3	3	3	4	4	4	4	4	6	7
	N4	+2.01, -1.72	-3.01	3	4	4	5	4	5	4	6	7	10

# luxewall-flameguard

**Fire Rated System** 





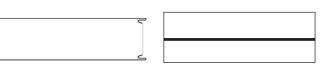
Plain

### Dimensions



Metecno Pty Limited. ABN 44 096 402 934. The manufacturer reserves the right to change the specification without notice. Bondor®, BondorPanel®, CoolRoof®, DesignerWall®, EconoClad®, Equititl®, Equititle, Equititl FlameGuard®, Equitilt FlameGuard® Plus, InsulLiving®, InsulWall®, InsulWall®, LuxeWall®, Metecno®, MetecnoInspire®, MetecnoKasset®, MetecnoPanel®, MetecnoSpan®, MetecnoTherm®, SecureLap®, SolarSpan®, SolarLap® are trademarks of Metecno Ptv Ltd. BlueScope. COLORBOND®, Intramax<sup>104</sup> and colour names are trademarks of BlueScope Steel Limited. The colours shown in this publication have been reproduced to represent actual product colours as accurately as possible. However, given printing limitations, we recommend checking your chosen colour against an actual sample before placing orders. This advice is of a general nature only. Designers must provide for adequate structural performance and other Building Code requirements. This information is subject to change. Refer to Bondor® website for latest version. Consult Bondor® for your application. BON0126 Tech Data Sheets LuxeWall Flameguard v9. 16/04/24





simply call 1300 300 099 or visit www.bondor.com.au

## metecnoinspire<sup>®</sup>

## **Product Description**

MetecnoInspire® is an insulated architectural facade system that offers architects and designers an inspiring palette of colours, attractive surface profiles and excellent thermal properties. Metecnolnspire® also offers an innovative concealed fix system making it an ideal solution for Inspired facade or walling designs.

Panel Properties						
Panel Thickness (mm)	50	60*	80	100		
Typical Mass (kg/m²) based on 0.6/0.5mm skins	13.9	14.3	15.1	16.0		
Declared $\lambda$ (W/m.K) at 23°C	0.023	0.023	0.023	0.023		
Declared R-value (m <sup>2</sup> K/W) at 23°C	2.20	2.65	3.55	4.45		
Total R-value (m <sup>2</sup> K/W) at 15°C (Winter)	2.49	2.96	3.89	4.83		
Total R-value (m <sup>2</sup> K/W) at 30°C (Summer)	2.31	2.74	3.60	4.46		
Note: The Declared D value is at 22°C in accordance with AC/NZC 4950 1:2019 & AC/NZC 4950 2:20						

Note: The Declared R-value is at 23°C in accordance with AS/NZS 4859.1:2018 & AS/NZS 4859.2:2018.

## Span Table

NON-CYCLONIC REGION A&B (WALL APPLICATIONS ONLY)

PIR Core / 0.6mm External (Micro V Rib) / 0.5mm Internal (Plain) Steel Maximum uniformly distributed ultimate wind load (kPa) for the given span:

Single Span, wind pressure acting outwards							
Span (mm)		Panel Thick	kness (mm)				
Spari (mm)	50	60*	80	100			
1500	2.74	3.52	4.15	4.48			
2400	1.71	2.20	2.59	2.80			
3300	1.25	1.53	1.88	2.04			
4200	0.79	0.94	1.26	1.58			
5100	0.53	0.64	0.86	1.07			
6000	0.39	0.46	0.62	0.77			

#### Multi-span, wind pressure acting outwards

Span (mm)	Panel Thickness (mm)							
Span (mm)	50	60*	80	100				
1500	2.05	2.82	3.23	3.50				
2400	1.28	1.76	2.02	2.19				
3300	0.93	1.28	1.47	1.59				
4200	0.73	0.94	1.15	1.25				
5100	0.57	0.64	0.95	1.03				
6000	0.38	0.46	0.79	0.88				





**Technical Data Sheet** 



Colerbond

External Finishes       Single V Rib, V Rib, Double V Rib, Microv V Rib, Satinline         Exterior Colour Options       Classic Cream™, Surfmist®, Paperbark®, Evening Haze®, Shale Grey™, Dune®, Cove™, Windspray®, Pale Eucalypt®, Gully™, Mangrove®, Wallaby®, Jasper®, Manor Red®, Terrain®, Basalt®, Woodland Grey®, Monument®, Ironstone®, Cottage Green®, Deep Ocean®, Night Sky®. Metallics: Galatic™, Cosmic™, Rhea™, Astro™, Aries™, Celestian™	Core	PIR (Fire-retardant Polyisocyanurate)
Length       Up to 16m (check for availability)         External Material       BlueScope® Steel 0.5mm, 0.6mm G300         External Finishes       Single V Rib, V Rib, Double V Rib, Microv V Rib, Satinline         Exterior Colour Options       Classic Cream™, Surfmist®, Paperbark®, Evening Haze®, Shale Grey™, Dune®, Cove™, Windspray®, Pale Eucalypt®, Gully™, Mangrove®, Wallaby®, Jasper®, Manor Red®, Terrain®, Basalt®, Woodland Grey®, Monument®, Ironstone®, Cottage Green®, Deep Ocean®, Night Sky®. Metallics: Galatic™, Cosmic™, Rhea™, Astro™, Aries™, Celestian™         Internal Material       BlueScope® Steel 0.5mm, 0.6mm G300         Internal Finishes       Plain         Interior Colour Options       COLORBOND® Intramax™         Paint System       AS/NZS 2728 & AS 1397         Accoustic Properties       Rw 26 depending on thickness         Material Group Numbers       Group 1 & 2ª         Bushfire Attack Level       BAL-40 (All exposed core to be covered with flashing)         FM Approval       4880, 4881         Environmental       Zero Ozone Depleting Potential (0DP)         Fire Hazard Properties       AS/NZS 1530.3         Ignitability Index       0         Spread of Flame Index       0         Smoke Index       4	Width (cover mm)	1100
External MaterialBlueScope® Steel 0.5mm, 0.6mm G300External FinishesSingle V Rib, V Rib, Double V Rib, Micro V Rib, SatinlineExterior Colour OptionsClassic Cream™, Surfmist®, Paperbark®, Evening Haze®, Shale Grey™, Dune®, Cove™, Windspray®, 	Thickness (mm)	50, 60*, 80, 100
External Finishes       Single V Rib, V Rib, Double V Rib, Microv V Rib, Satinline         Exterior Colour Options       Classic Cream™, Surfmist®, Paperbark®, Evening Haze®, Shale Grey™, Dune®, Cove™, Windspray®, Pale Eucalypt®, Gully™, Mangrove®, Wallaby®, Jasper®, Manor Red®, Terrain®, Basalt®, Woodland Grey®, Monument®, Ironstone®, Cottage Green®, Deep Ocean®, Night Sky®. Metallics: Galatic™, Cosmic™, Rhea™, Astro™, Aries™, Celestian™         Internal Material       BlueScope® Steel 0.5mm, 0.6mm G300         Internal Finishes       Plain         Interior Colour Options       COLORBOND® Intramax™         Paint System       AS/NZS 2728 & AS 1397         Acoustic Properties       Rw 26 depending on thickness         Material Group Numbers       Group 1 & 2ª         Bushfire Attack Level       BAL-40 (All exposed core to be covered with flashing)         FM Approval       4880, 4881         Environmental       Zero Ozone Depleting Potential (ODP)         Fire Hazard Properties       AS/NZS 1530.3         Ignitability Index       0         Spread of Flame Index       0         Smoke Index       4	Length	Up to 16m (check for availability)
V Rib, Satinline         Exterior Colour Options       Classic Cream™, Surfmist®, Paperbark®, Evening Haze®, Shale Grey™, Dune®, Cove™, Windspray®, Pale Eucalypt®, Gully™, Mangrove®, Wallaby®, Jasper®, Manor Red®, Terrain®, Basalt®, Woodland Grey®, Monument®, Ironstone®, Cottage Green®, Deep Ocean®, Night Sky®. Metallics: Galatic™, Cosmic™, Rhea™, Astro™, Aries™, Celestian™         Internal Material       BlueScope® Steel 0.5mm, 0.6mm G3000         Internal Finishes       Plain         Interior Colour Options       COLORBOND® Intramax™         Paint System       AS/NZS 2728 & AS 1397         Acoustic Properties       Rw 26 depending on thickness         Material Group Numbers       Group 1 & 2ª         Bushfire Attack Level       BAL-40 (All exposed core to be covered with flashing)         FM Approval       4880, 4881         Environmental       Zero Ozone Depleting Potential (0DP)         Fire Hazard Properties       AS/NZS 1530.3         Ignitability Index       0         Spread of Flame Index       0         Smoke Index       4	External Material	BlueScope <sup>®</sup> Steel 0.5mm, 0.6mm G300
Paperbark®, Evening Haze®, Shale Grey™, Dune®, Cove™, Windspray®, Pale Eucalypt®, Gully™, Mangrove®, Wallaby®, Jasper®, Manor Red®, Terrain®, Basalt®, Woodland Grey®, Monument®, Ironstone®, Cottage Green®, Deep Ocean®, Night Sky®. Metallics: Galatic™, Cosmic™, Rhea™, Astro™, Aries™, Celestian™Internal MaterialBlueScope® Steel 0.5mm, 0.6mm G300Internal FinishesPlainInterior Colour OptionsCOLORBOND® Intramax™Paint SystemAS/NZS 2728 & AS 1397Acoustic PropertiesRw 26 depending on thicknessMaterial Group NumbersGroup 1 & 2ªBushfire Attack LevelBAL-40 (All exposed core to be covered with flashing)FM Approval4880, 4881EnvironmentalZero 0zone Depleting Potential (0DP)Fire Hazard PropertiesAS/NZS 1530.3Ignitability Index0Spread of Flame Index0Smoke Index4	External Finishes	Single V Rib, V Rib, Double V Rib, Micro V Rib, Satinline
Internal FinishesPlainInterior Colour OptionsCOLORBOND® Intramax™Paint SystemAS/NZS 2728 & AS 1397Acoustic PropertiesRw 26 depending on thicknessMaterial Group NumbersGroup 1 & 2ªBushfire Attack LevelBAL-40 (All exposed core to be covered with flashing)FM Approval4880, 4881EnvironmentalZero Ozone Depleting Potential (ODP)Fire Hazard PropertiesAS/NZS 1530.3Ignitability Index0Spread of Flame Index0Smoke Index4	Exterior Colour Options	Paperbark <sup>®</sup> , Evening Haze <sup>®</sup> , Shale Grey <sup>™</sup> , Dune <sup>®</sup> , Cove <sup>™</sup> , Windspray <sup>®</sup> , Pale Eucalypt <sup>®</sup> , Gully <sup>™</sup> , Mangrove <sup>®</sup> , Wallaby <sup>®</sup> , Jasper <sup>®</sup> , Manor Red <sup>®</sup> , Terrain <sup>®</sup> , Basalt <sup>®</sup> , Woodland Grey <sup>®</sup> , Monument <sup>®</sup> , Ironstone <sup>®</sup> , Cottage Green <sup>®</sup> , Deep Ocean <sup>®</sup> , Night Sky <sup>®</sup> . Metallics: Galatic <sup>™</sup> , Cosmic <sup>™</sup> , Rhea <sup>™</sup> ,
Interior Colour Options       COLORBOND® Intramax™         Paint System       AS/NZS 2728 & AS 1397         Acoustic Properties       Rw 26 depending on thickness         Material Group Numbers       Group 1 & 2ª         Bushfire Attack Level       BAL-40 (All exposed core to be covered with flashing)         FM Approval       4880, 4881         Environmental       Zero Ozone Depleting Potential (ODP)         Fire Hazard Properties       AS/NZS 1530.3         Ignitability Index       0         Spread of Flame Index       0         Smoke Index       4	Internal Material	BlueScope® Steel 0.5mm, 0.6mm G300
Paint SystemAS/NZS 2728 & AS 1397Acoustic PropertiesRw 26 depending on thicknessMaterial Group NumbersGroup 1 & 2ªBushfire Attack LevelBAL-40 (All exposed core to be covered with flashing)FM Approval4880, 4881EnvironmentalZero Ozone Depleting Potential (ODP)Fire Hazard PropertiesAS/NZS 1530.3Ignitability Index0Spread of Flame Index0Smoke Index4	Internal Finishes	Plain
Acoustic PropertiesRw 26 depending on thicknessMaterial Group NumbersGroup 1 & 2ªBushfire Attack LevelBAL-40 (All exposed core to be covered with flashing)FM Approval4880, 4881EnvironmentalZero Ozone Depleting Potential (ODP)Fire Hazard PropertiesAS/NZS 1530.3Ignitability Index0Spread of Flame Index0Heat Evolved Index4	Interior Colour Options	COLORBOND <sup>®</sup> Intramax <sup>™</sup>
Material Group Numbers       Group 1 & 2ª         Bushfire Attack Level       BAL-40 (All exposed core to be covered with flashing)         FM Approval       4880, 4881         Environmental       Zero Ozone Depleting Potential (ODP)         Fire Hazard Properties       AS/NZS 1530.3         Ignitability Index       0         Spread of Flame Index       0         Heat Evolved Index       4	Paint System	AS/NZS 2728 & AS 1397
Bushfire Attack LevelBAL-40 (All exposed core to be covered with flashing)FM Approval4880, 4881EnvironmentalZero Ozone Depleting Potential (ODP)Fire Hazard PropertiesAS/NZS 1530.3Ignitability Index0Spread of Flame Index0Heat Evolved Index0Smoke Index4	Acoustic Properties	Rw 26 depending on thickness
covered with flashing)FM Approval4880, 4881EnvironmentalZero Ozone Depleting Potential (ODP)Fire Hazard PropertiesAS/NZS 1530.3Ignitability Index0Spread of Flame Index0Heat Evolved Index0Smoke Index4	Material Group Numbers	Group 1 & 2 <sup>a</sup>
EnvironmentalZero Ozone Depleting Potential (ODP)Fire Hazard PropertiesAS/NZS 1530.3Ignitability Index0Spread of Flame Index0Heat Evolved Index0Smoke Index4	Bushfire Attack Level	
Fire Hazard PropertiesAS/NZS 1530.3Ignitability Index0Spread of Flame Index0Heat Evolved Index0Smoke Index4	FM Approval	4880, 4881
Ignitability Index     0       Spread of Flame Index     0       Heat Evolved Index     0       Smoke Index     4	Environmental	Zero Ozone Depleting Potential (ODP)
Spread of Flame Index     0       Heat Evolved Index     0       Smoke Index     4	Fire Hazard Properties	AS/NZS 1530.3
Heat Evolved Index 0 Smoke Index 4	Ignitability Index	0
Smoke Index 4	Spread of Flame Index	0
	Heat Evolved Index	0
SMOGRA <sub>RC</sub> < 100	Smoke Index	4
	SMOGRA <sub>RC</sub>	< 100

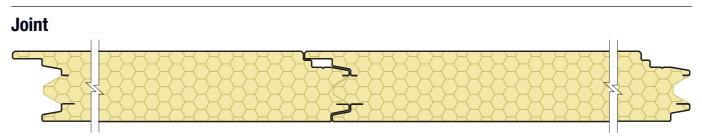
\*Metecnolnspire® V only. a. AS 5637.1 / AS ISO 9705 - BCA Group Number Metecnolnspire® PIR steel skinned insulated building panels conform to the requirements of the BCA Specification as either Group 1 or Group 2 depending on panel thickness and construction details. Refer Metecno® for more information.

The technical information contained in this document cover a breadth of applications where Metecnolnspire® may be used, which may be outside the scope of our Codemark certificate. Data specific to CodeMark certification can be found on Metecnolnspire®'s CoC CM40191.

#### SPAN TABLE NOTES:

- XM TABLE NOTES: Pressures specified are for wind gusts only per AS/NZS 1170.2. Deflection limit of span/150 applies, and in accordance with Serviceability Limit State criteria per AS/ NZS 1170.0 TABLE C1. Fixings with tek screws, 2 at panel joint per line of support. This span table applies to non-cyclonic regions only. Metecno<sup>®</sup> tests comply with details outlined in AS 4040.0, AS 4040.1, AS 4040.2, AS 4040.3, AS 1562.1 and AS/NZS 1170.1. Correct at time of publishing. Refer Metecno<sup>®</sup> for updates. Refer to your certifying engineer for panel selection. 2

## metecnoinspire<sup>®</sup>



### **Profiles**

	Single V Rib	
<u>}</u>	Double V Rib	
$\overline{\boldsymbol{z}}$	V Rib	~
<u>}</u>	Micro V Rib	
<u>}</u>	Satinline	

#### Dimensions

1100mm cover width

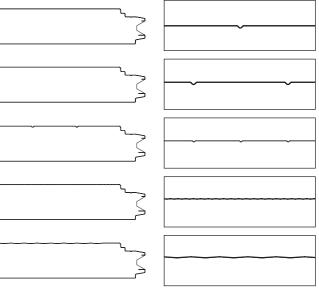
#### MetecnoPIR Manufacturing Sites

MetecnoPIR - QLD 111 Ingram Road Acacia Ridge QLD 4110 T: 07 3323 9900

#### To connect to your nearest MetecnoPIR branch simply call 1300 747 726 or visit www.metecnopir.com.au

Metecno Pty Limited. ABN 44 096 402 934. The manufacturer reserves the right to change the specification without notice. Bondor®, BondorPanel®, CoolRoof®, DesignerWall®, EconoClad®, Equideck®, Equitilt®, Equitilt FlameGuard®, Equitilt FlameGuard® Plus, InsulLiving®, InsulRoof®, InsulWall® LuxeWall®, Metecno®, Metecnolnspire®, MetecnoKasset®, MetecnoPanel®, MetecnoSpan®, MetecnoTherm®, SecureLap®, SolarSpan®, SolarLap® are trademarks of Metecno Pty Ltd. BlueScope, COLORBOND®, Intramax™ and colour names are trademarks of BlueScope Steel Limited. The colours shown in this publication have been reproduced to represent actual product colours as accurately as possible. However, given printing limitations, we recommend checking your chosen colour against an actual sample before placing orders. This advice is of a general nature only. Designers must provide for adequate structural performance and other Building Code requirements, \*Conditions may apply, \*\*Limited availability, minimum order quantity may be required. ^Check with NCC for permissible Solar Absorptance before selecting the exterior roof colour. Darker colours may be warranted for use in limited regions refer to www.metecnopir.com.au as this information is subject to change. Consult MetecnoPIR® for your application. B0N0126 Tech Data Sheets -MetecnoInspire v17 31/05/2023.







MetecnoPIR - VIC 9-27 Amcor Way Campbellfield VIC 3061 T: 03 9250 3300

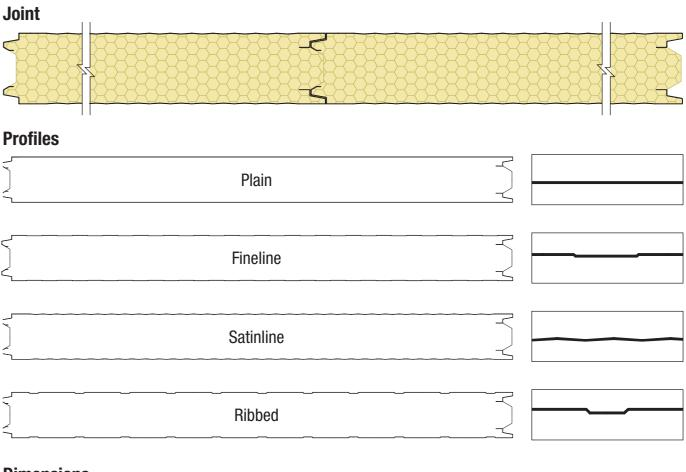






Version 60 Current as of: 29/11/23

## metecnopanel PIR



### Dimensions



### MetecnoPIR Manufacturing Sites

MetecnoPIR - QLD 111 Ingram Road Acacia Ridge QLD 4110 T: 07 3323 9900

To connect to your nearest MetecnoPIR branch simply call 1300 747 726 or visit www.metecnopir.com.au

Metecno Pty Limited. ABN 44 096 402 934. The manufacturer reserves the right to change the specification without notice. Bondor<sup>®</sup>, BondorPanel<sup>®</sup>, CoolRoof<sup>®</sup>, DesignerWall<sup>®</sup>, EconoClad<sup>®</sup>, Equideck<sup>®</sup>, Equitilt<sup>®</sup>, Equitil have been reproduced to represent actual product colours as accurately as possible. However, given printing limitations, we recommend checking your chosen colour against an actual sample before placing orders. This advice is of a general nature only. Designers must provide for adequate structural performance and other Building Code requirements. \*Conditions may apply. \*\*Limited availability, minimum order quantity may be required. ^Check with NCC for permissible Solar Absorptance before selecting the exterior roof colour. Darker colours may be warranted for use in limited regions refer to www.bondor.com.au as this information is subject to change. Consult Bondor® for your application. BON0126 Tech Data Sheets - Metecnopanel v60 29/11/2023

<b>Product</b>	<b>Description</b>

MetecnoPanel® is a durable, insulated wall and ceiling panel with a PIR (Polyisocyanurate) fire-retardant core and high performing thermal properties. MetecnoPanel® is FM Approved to FM 4880 & 4881 - No Height Restriction and is recommended where improved fire performance is required for insurance purposes. MetecnoPanel® is available in a variety of panel surface profiles and COLORBOND® colours to create an inspiring interior and exterior finish.

#### Panel Properties

Panel Thickness (mm)	50	75	100	125	150	200
Typical Mass (kg/m <sup>2</sup> ) based on 0.6/0.6mm skins	12.0	13.0	14.0	14.7	15.5	17.4
Declared $\lambda$ (W/m.K) at 23°C	0.023	0.023	0.023	0.023	0.023	0.023
Declared R-value (m <sup>2</sup> K/W) at 23 $^{\circ}$ C (AU)	2.20	3.30	4.45	5.55	6.65	8.90
Total R-value (m <sup>2</sup> K/W) at 6°C	2.61	3.84	5.06	6.29	7.51	9.96
Total R-value (m²K/W) at 15°C (Winter)	2.49	3.66	4.83	5.99	7.16	9.49
Total R-value (m²K/W) at 30°C (Summer)	2.31	3.38	4.46	5.53	6.60	8.75
		10/1170 10		0.000	1050 0 00	10

Note: The Declared R-value is at 23°C in accordance with AS/NZS 4859.1:2018 & AS/NZS 4859.2:2018.

#### Span Table

NON-CYCLONIC REGION A&B (WALL APPLICATIONS ONLY)

PIR Core / 0.6mm Steel Skins.

Maximum uniformly distributed ultimate wind load (kPa) for the given span:

Single Span - wind pressure acting inwards/outwards										
Span (mm)		Panel Thickness (mm)								
Span (mm)	50	75	100	125	150	200				
1500	2.93	4.39	5.86	7.32	8.79	11.72				
2700	1.63	2.44	3.25	4.07	4.88	6.51				
3900	1.10	1.65	2.20	2.74	3.29	4.39				
5100	0.64	0.96	1.28	1.60	1.93	2.57				
6300	0.37	0.63	0.84	1.05	1.26	1.68				
7500	0.23	0.45	0.59	0.74	0.89	1.19				

I	Multi Span - wi	nd pressure	l pressure acting inwards/outwards								
	Span (mm)	Panel Thickness (mm)									
	Span (mm)	50	75	100	125	150	200				
	1500	3.91	5.86	7.81	9.33	11.72	11.93				
	2700	2.17	3.25	4.34	5.18	6.51	6.63				
	3900	1.10	1.65	2.20	2.74	3.29	4.39				
	5100	0.64	0.96	1.28	1.60	1.93	2.57				
	6300	0.42	0.63	0.84	1.05	1.26	1.68				
	7500	0.30	0.45	0.59	0.74	0.89	1.19				





Core	PIR (Fire-retardant Polyisocyanurate)
Width (cover mm)	1100
Thickness (mm)	50, 75, 100, 125, 150, 200
Length	Up to 23m (check for availability)
External Material	BlueScope® Steel 0.5mm, 0.6mm G300; Grade 316 Stainless Steel 0.55mm
External Finishes	Plain, Fineline, Satinline, Ribbed
Exterior Colour Options	Surfmist <sup>®</sup> . Other colours available subject to minimum order quantities.
Internal Material	BlueScope® Steel 0.5mm, 0.6mm G300; Grade 316 Stainless Steel 0.55mm
Internal Finishes	Plain, Fineline, Satinline, Ribbed
Interior Colour Options	COLORBOND <sup>®</sup> Intramax <sup>™</sup>
Paint System	AS/NZS 2728 & AS 1397
Acoustic Properties	Rw 25 - 27 depending on thickness
Material Group Numbers	Group 1 & 2ª
Bushfire Attack Level	BAL-40 200mm: BAL-FZ (All exposed core to be covered with flashing)
FM Approval	4880, 4881
Environmental	Zero Ozone Depleting Potential (ODP)
Fire hazard properties	AS/NZS 1530.3
Ignitability Index	0
Spread of Flame Index	0
Heat Evolved Index	0
Smoke Index	4
SMOGRA <sub>rc</sub>	< 100

a. AS 5637.1 / AS ISO 9705 - BCA Group Number

MetecnoPanel® PIR steel skinned insulated building panels conform to the requirements of the BCA Specification as either Group 1 or Group 2 depending on panel thickness and construction details. Refer Metecno® for more information

The technical information contained in this document cover a breadth of applications where MetecnoPanel® may be used, which may be outside the scope of our Codemark certificate. Data specific to CodeMark certification can be found on MetecnoPanel®'s CoC CM40196.

#### SPAN TABLE NOTES:

1. Extended span tables including cyclonic regions C&D are also available. Refer Metecno® 2. Fixing with min. 14g tek screws (x4 off) or mushroom head bolts (x2 off) per fixing point are required.

3. Pressures specified are for wind gusts only per AS/NZS 1170.2.

 Deflection limit of span/150 applies, and in accordance with Serviceability Limit State criteria per AS/NZS 1170.0 - TABLE C1. Metecno® tests comply with details outlined in AS 4040.0, AS 4040.1, AS 4040.2, AS 4040.3, AS 1562.1 and AS/NZS 1170.1.





MetecnoPIR - VIC 9-27 Amcor Way Campbellfield VIC 3061 T: 03 9250 3300



## metecnospan



**Technical Data Sheet** 

Version 60 Current as of: 29/11/23

## **Product Description**

MetecnoSpan® is a roofing system that combines the roofing, insulation and ceiling in one roof panel with a fire-retardant polyisocyanurate (PIR) core. MetecnoSpan® is FM Approved (4880, 4881 & 4471) and is recommended where FM Approved products is required. MetecnoSpan<sup>®</sup> is capable of long spans and high thermal performance and is used mainly in commercial and industrial roofing applications.

Panel Properties				
Panel Thickness (mm)	40	60	80	100
Typical Mass (kg/m <sup>2</sup> ) based on 0.42/0.5mm skins	10.7	11.6	12.7	13.2
Declared $\lambda$ (W/m.K) at 23°C	0.023	0.023	0.023	0.023
Declared R-value (m <sup>2</sup> K/W) at 23°C	1.85	2.75	3.65	4.55
Total R-value (m <sup>2</sup> K/W) at 15°C (Winter)	2.10	3.05	4.00	4.94
Total R-value (m <sup>2</sup> K/W) at 30°C (Summer)	2.00	2.87	3.74	4.61

Note: The Declared R-value is at 23°C in accordance with AS/NZS 4859.1:2018 & AS/NZS 4859.2:2018.

## Span Table

NON-CYCLONIC REGION A&B (ROOF APPLICATIONS ONLY)

PIR Core / 0.42mm Hi-tensile External / 0.5mm Internal Steel Skins. Maximum uniformly distributed ultimate wind load (kPa) for the given span:

Single Span, wind pressure acting outwards							
Crash (mana)	Panel Thickness (mm)						
Span (mm)	40	60	80	100			
1500	4.99	6.94	8.56	9.83			
2700	2.15	2.84	3.57	4.31			
3900	1.08	1.41	1.76	2.12			
5100	0.67	0.86	1.07	1.29			
6300	-	-	0.74	0.88			

#### Multi-span, wind pressure acting outward

. ,								
Span (mm)	Panel Thickness (mm)							
	40	60	80	100				
1500	4.01	5.57	6.87	7.31				
2700	2.27	3.14	3.86	4.11				
3900	1.48	2.20	2.70	2.88				
5100	-	1.40	1.83	2.20				
6300	-	-	1.23	1.48				





Core	PIR (Fire-retardant Polyisocyanurate)
Width (cover mm)	1000
Thickness (mm)	40, 60, 80, 100
Length	Up to 23m (check for availability)
External Material	0.42mm COLORBOND® steel
External Finishes	Trapezoidal Profile
Exterior Colour Options	Surfmist <sup>®</sup> . Other colours available subject to minimum order quantities.
Internal Material	0.5mm G300 COLORBOND® steel
Internal Finishes	Plain, Fineline, Satinline, V Rib
Interior Colour Options	Surfmist®
Pitch	2 degree minimum
Paint System	AS/NZS 2728 & AS 1397
Acoustic Properties	Rw 24 - 25 depending on thickness
Material Group Numbers	Group 1 & 2ª
Bushfire Attack Level	BAL-40 (All exposed core to be covered with flashing)
FM Approval	4471, 4880, 4881
Environmental	Zero Ozone Depleting Potential (ODP)
Fire Hazard Properties	AS/NZS 1530.3
Ignitability Index	0
Spread of Flame Index	0
Heat Evolved Index	0
Smoke Index	1
SMOGRA <sub>RC</sub>	< 100

a. AS 5637.1 / AS ISO 9705 - BCA Group Number

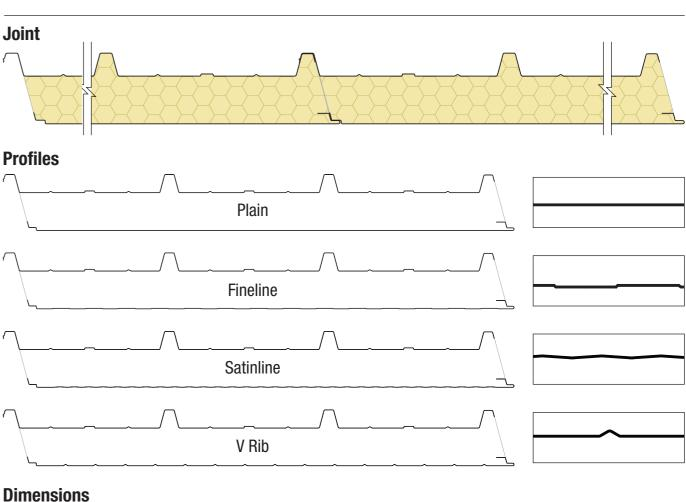
MetecnoSpan® PIR steel skinned insulated building panels conform to the requirements of the BCA Specification as as either Group 1 or Group 2 depending on panel thickness and construction details. Refer Metecno® for more information

The technical information contained in this document cover a breadth of applications where MetecnoSpan® may be used, which may be outside the scope of our Codemark certificate. Data specific to CodeMark certification can be found on MetecnoSpan®'s CoC CM40183.

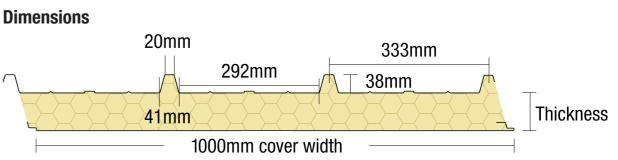
#### SPAN TABLE NOTES:

- Extended span tables including cyclonic regions C&D and wind pressure acting inwards are also available. Refer Metecno®.
- Fixing with min. 14g tek screws (or equivalent) at each rib are required. Pressures specified are for wind gusts only per AS/NZS 1170.2.
- Deflection limit of span/150 applies, and in accordance with Serviceability Limit State criteria per AS/NZS 1170.0 - TABLE C1. Self weight of the panel has been allowed for, plus an allowance of up to 25kg/m<sup>2</sup> for light duty
- Set weight of the patient has been allowed to, plus an aniwaite of up to 23kg/hr for light duty fittings (lights, etc.). No other dead loads permitted. Non-trafficable maintenance access (concentrated load) of 140kg on any span has been allowed
- Distributed live load of 0.25kPa (as per AS/NZS 1170.1) has been allowed for. Metecno® tests comply with details outlined in AS 4040.0, AS 4040.1, AS 4040.2, AS 4040.3, AS 1562.1 and AS/ NZS 1170.1.
- Min. roof slope of 2 degree applies. For FM Approved applications.
- a) a max. span of 1830mm applies. b) approved fasteners must be used. Refer Metecno®

## metecnospan



PIR



#### MetecnoPIR Manufacturing Sites

MetecnoPIR - QLD 111 Ingram Road Acacia Ridge QLD 4110 T: 07 3323 9900

#### To connect to your nearest MetecnoPIR branch simply call 1300 747 726 or visit www.metecnopir.com.au

Metecno Pty Limited. ABN 44 096 402 934. The manufacturer reserves the right to change the specification without notice. Bondor®, BondorPanel®, CoolRoof®, DesignerWall®, EconoClad®, Equideck®, Equitilt®, Equitilt FlameGuard®, Equitilt FlameGuard® Plus, InsulLiving®, InsulRoof®, InsulWall®, LuxeWall<sup>®</sup>, Metecno<sup>®</sup>, MetecnoInspire<sup>®</sup>, MetecnoKasset<sup>®</sup>, MetecnoPanel<sup>®</sup>, MetecnoSpan<sup>®</sup>, MetecnoTherm<sup>®</sup>, SecureLap<sup>®</sup>, SolarSpan<sup>®</sup>, SolarLap<sup>®</sup> are trademarks of Metecno Pty Ltd. BlueScope, COLORBOND®, Intramax<sup>™</sup> and colour names are trademarks of BlueScope Steel Limited. The colours shown in this publication have been reproduced to represent actual product colours as accurately as possible. However, given printing limitations, we recommend checking your chosen colour against an actual sample before placing orders. This advice is of a general nature only. Designers must provide for adequate structural performance and other Building Code requirements. \*Conditions may apply. \*\*Limited availability, minimum order quantity may be required. ^Check with NCC for permissible Solar Absorptance before selecting the exterior roof colour. Darker colours may be warranted for use in limited regions refer to www.metecnopir.com.au as this information is subject to change. Consult MetecnoPIR® for your application. BON0126 Tech Data Sheets - Metecnopane v60 29/11/2023

MetecnoPIR - VIC 9-27 Amcor Way Campbellfield VIC 3061 T: 03 9250 3300



## **Technical Data Sheet**

# solarspan



**Technical Data Sheet** 

Version 54 Current as of: 31/05/23

# solarspan

EPS-FR

## **Product Description**

SolarSpan® is a long-spanning commercial and residential insulated roof panel system that combines roofing, EPS-FR insulation and a pre-painted ceiling in one durable, functional and attractive roof panel. This all-in-one roofing solution is manufactured using Australian-made COLORBOND® steel for durability and is installed in a variety of applications including educational facilities, multi-residential housing and retail facilities and is tested for use in cyclonic regions.

Panel Properties							
Panel Thickness (mm)	50	75	100	125	150	175	200
Typical Mass (kg/m <sup>2</sup> )	10.6	10.9	11.3	11.6	12.0	12.3	12.7
SL Grade Declared λ (W/m.K) at 23°C	0.042	0.042	0.042	0.042	0.042	0.042	0.042
SL Grade Declared R-value (m²K/W) at 23°C	1.20	1.80	2.40	3.00	3.60	4.25	4.85
SL Grade Total R-value (m²K/W) at 15°C (Winter)	1.40	2.03	2.65	3.27	3.90	4.52	5.15
SL Grade Total R-value (m²K/W) at 30°C (Summer)	1.38	1.98	2.57	3.17	3.76	4.35	4.95
Note: The Declared P-value is at 23% in accordance with AS/NIZS 4850 1:2018 & AS/NIZS						NIZC	

Note: The Declared R-value is at 23°C in accordance with AS/NZS 4859.1:2018 & AS/NZS 4859.2:2018.

## Span Table

NON-CYCLONIC REGION A&B (ROOF APPLICATIONS ONLY)

SL Grade EPS-FR Core / 0.42mm Hi-tensile External / 0.6mm Internal Steel Skins. Maximum uniformly distributed ultimate wind load (kPa) for the given span:

Single Span, wi	ind pressu	d pressure acting outwards					
Span (mm)			Panel	Thickness	s (mm)		
Spari (mm)	50	75	100	125	150	175	200
1500	5.16	7.70	9.41	10.98	13.26	15.51	17.81
2700	2.35	3.74	4.63	5.55	6.78	7.99	9.28
3900	1.28	2.00	2.55	3.11	3.67	4.23	4.79
5100	-	1.21	1.53	1.86	2.19	2.52	2.85
6300	-	-	1.04	1.25	1.47	1.69	1.91
7500	-	-	0.76	0.92	1.07	1.22	1.38
8700	-	-	-	-	0.82	0.94	1.05

Multi-span, wind pressure acting outwards							
Span (mm)			Panel	Thickness	s (mm)		
Span (mm)	50	75	100	125	150	175	200
1500	4.15	5.90	7.61	7.74	7.74	7.74	7.75
2700	2.07	2.91	4.00	4.35	4.35	4.35	4.35
3900	1.17	1.72	2.41	2.95	3.04	3.04	3.05
5100	-	1.11	1.58	1.98	2.35	2.35	2.36
6300	-	-	1.10	1.40	1.77	1.93	1.93
7500	-	-	-	1.03	1.31	1.57	1.64
8700	-	-	-	-	-	1.20	1.43





## Colerbonð

Core	EPS-FR
	(Expanded Polystyrene with fire retardant)
Width (cover mm)	1000
Thickness (mm)	50, 75, 100, 125, 150, 175, 200
Length	Up to 24m (check for availability)
External Material	0.42mm G550 Colorbond® pre-painted steel
External Finishes	High-Rib Trapezoidal Profile
Exterior Colour Options	Classic Cream <sup>™</sup> , Surfmist <sup>®</sup> , Paperbark <sup>®</sup> , Shale Grey <sup>™</sup> , Dune <sup>®</sup> , Pale Eucalypt <sup>®</sup> ^, Manor Red <sup>®**^</sup> , Basalt <sup>®</sup> ^, Woodland Grey <sup>®^***</sup>
Internal Material	$0.6mm\ \text{G300}\ \text{Colorbond}^{\circledast}\ \text{pre-painted}\ \text{steel}$
Internal Finishes	Plain, Elegance
Interior Colour Options	Classic Cream <sup>™</sup> , Surfmist <sup>®</sup>
Pitch	2 degree minimum, refer Bondor®
Paint System	AS/NZS 2728 & AS 1397
Acoustic Properties	Rw 24 - 25 depending on thickness
Material Group Numbers	Group 1 & 2
Bushfire Attack Level	BAL-40 (All exposed core to be covered with flashing)
Fire Hazard Properties	AS/NZS 1530.3
Ignitability Index	0
Spread of Flame Index	0
Heat Evolved Index	0
Smoke Index	2-3
SMOGRA	< 100

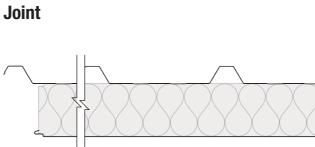
\*\* Limited availability.

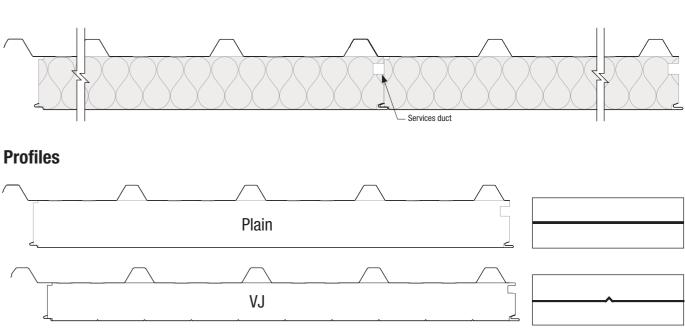
^ Darker colours warranted for use in limited regions. Check with your local SolarSpan<sup>®</sup> dealer for more information.

a. AS5637.1 / AS ISO 9705 - BCA Group Number EPS-FR steel skinned insulated building panels conform to the requirements of the BCA Specification as either Group 2 or Group 1 depending on panel thickness and construction details. Refer Bondor® for more information

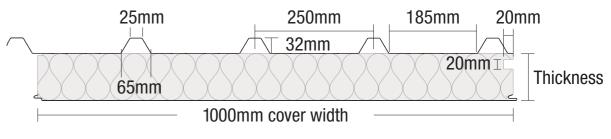
The technical information contained in this document cover a breadth of applications where SolarSpan® may be used, which may be outside the scope of our Codemark certificate. Data specific to CodeMark certification can be found on SolarSpan®'s CoC CM40145.

- SPAN TABLE NOTES: 1. Extended span tables including cyclonic regions C&D, multi-span, wind pressure acting
- inwards and 0.5mm interior skin are also available. Refer Bondor<sup>®</sup> 2. Fixing with 14g tek screws (or equivalent) at each rib are required. 3. Pressures specified are for wind gusts only per AS/NZS 1170.2.
- Deflection limit of span/150 applies, and in accordance with Serviceability Limit State criteria per AS/NZS 1170.0 TABLE C1.
   Self weight of the panel has been allowed for, plus an allowance of max 25kg/m2 for
- ben Woght outputs in parts in both allowed for past and water of max being minimated in the being min
- Distribute and the U.S. SATA (as per AS/MCS 1170.1) has been allowed for. Boltool<sup>®</sup> tests comply with details outlined in AS 4040.0, AS 4040.1, AS 4040.2, AS 4040.3, AS 1562.1 and AS/NZS 1170.1.
   Generic engineering certification of the SolarSpan<sup>®</sup> Patio System is available for residential patios.





### Dimensions



	Bondor <sup>®</sup> National N
BRISBANE / EXPORT	MELBOURNE
103 Ingram Road	6 Dunmore Drive
Acacia Ridge QLD 4110	Truganina VIC 3029
T: 07 3323 8500	T: 03 8326 8000
F: 07 3323 8501	F: 03 8326 8099
PERTH	ADELAIDE
17 Gauge Circuit	70 – 72 Rundle Roa
Canning Vale WA 6155	Salisbury South SA 51
T: 08 9256 0600	T: 08 8282 5000
F: 08 9256 0620	F: 08 8282 5099
To connect to your neares	t Bondor® branch simply call 13

Metecno Pty Limited. ABN 44 096 402 934. Bondor<sup>®</sup>, BondorPanel<sup>®</sup>, CoolRoof<sup>®</sup>, DesignerWall<sup>®</sup>, EconoClad<sup>®</sup>, Equiteck<sup>®</sup>, Equitilt<sup>®</sup>, Equitilt FlameGuard<sup>®</sup>, InsulRoof<sup>®</sup>, InsulWall<sup>®</sup>, LuxeWall<sup>®</sup>, Metecno<sup>®</sup>, Metecnolspire<sup>®</sup>, MetecnoKasset<sup>®</sup>, MetecnoPanel<sup>®</sup>, MetecnoSpan<sup>®</sup> MetecnoTherm®, SecureLap®, SolarSpan®, SolarLap® are trademarks of Metecno Pty Ltd. BlueScope, COLORBOND® Intramax™ and colour names are trademarks of BlueScope Steel Limited. The colours shown in this publication have been reproduced to represent actual product colours as accurately as possible. However, given printing limitations, we recommend checking your chosen colour against an actual sample before placing orders. This advice is of a general nature only. Designers must provide for adequate structural performance and other Building Code requirements. This information is subject to change. Refer to Bondor® website for latest version. Consult Bondor® for your application. BON0126 Tech Data Sheets - Solarspan v54 31/05/2023.



#### letwork

ad 5106

SYDNEY 49 - 53 Newton Road Wetherill Park NSW 2164 T: 02 9609 0888 F: 02 9729 1114

LAUNCESTON 7 Connector Park Drive Kings Meadows TAS 7249 T: 03 6335 8500 F: 03 6335 8544

300 300 099 or visit www.bondor.com.au





#### **TECHNICAL DATA SHEET**

ò

**BAL40** 

V

Certificate CM40189

Colerbond

Solaris Tech Data Sheets - SmoothPanel v6 Current as of: 28/07/22

Expanded Polystyrene with fire retardant)

BlueScope COLORBOND® Steel 0.6mm G300 CRP

COLORBOND<sup>®</sup> IntraMax<sup>™</sup> or other standard & non-

BlueScope COLORBOND® Steel 0.6mm G300 CRP Grade

BAL-40 (All exposed core to be covered with flashing)

50, 75, 100, 125, 150, 200, 250

Plain, Ribbed, Satinline

COLORBOND<sup>®</sup> IntraMax™

AS/NZS 2728 & AS 1397

C1.10 Group 1 & 2ª

AS/NZS 1530.3

2-3

Rw 24 - 25 depending on thickness

standard colours

Up to 16m (check for availability)

#### **PRODUCT DESCRIPTION**

Smoothpanel<sup>®</sup> is a versatile and high performing insulated wall and ceiling panel used in controlled environments such as cold storage, food preparation areas and clean rooms, but extends its use to transportable offices, wall partitions and many other applications.

Panel Properties							
Panel Thickness (mm)	50	75	100	125	150	200	250
Typical Mass (kg/m <sup>2</sup> )	11.3	11.6	12.0	12.3	12.7	13.3	14.0
SL Grade Declared λ (W/m.K) at 23°C	0.042	0.042	0.042	0.042	0.042	0.042	0.042
SL Grade Declared R-value (m²K/W) at 23°C (AU)	1.20	1.80	2.40	3.00	3.60	4.85	6.05
SL Grade Total R-value (m²K/W) at 6°C	1.45	2.10	2.74	3.38	4.03	5.31	6.60
SL Grade Total R-value (m²K/W) at 15°C (Winter)	1.41	2.04	2.66	3.28	3.91	5.16	6.41
SL Grade Total R-value (m²K/W) at 30°C (Summer)	1.34	1.94	2.53	3.13	3.72	4.91	6.09
Note: The Declared R-value is at 23°C in accordance with AS/NZS 4859.1:2018 & AS/NZS 4859.2:2018.							

#### **SPAN TABLE**

NON-CYCLONIC REGION A&B (WALL APPLICATIONS ONLY) SL Grade EPS-FR Core / 0.6mm Steel Skins. Maximum uniformly distributed ultimate wind load (kPa) for the given span:

Single Span, wind pressure acting outwards									
	Panel Thickness (mm)								
Span (mm)	50	75	100	125	150	200	250		
1500	3.39	5.09	6.79	8.48	10.18	13.58	16.97		
2700	1.86	2.83	3.77	4.71	5.66	7.54	9.43		
3900	0.95	1.57	2.09	2.62	3.14	4.19	5.24		
5100	0.54	0.92	1.22	1.53	1.84	2.45	3.06		
6300	0.33	0.60	0.80	1.00	1.20	1.60	2.01		
7500	-	0.42	0.57	0.71	0.85	1.13	1.42		
8700	-	0.30	0.42	0.53	0.63	0.84	1.05		

Multi Span, wind pressure acting outwards											
	Panel Thickness (mm)										
Span (mm)	50	75	100	125	150	200	250				
1500	2.72	4.07	5.43	6.79	8.15	9.92	9.92				
2700	1.51	2.26	3.02	3.77	4.53	5.51	5.51				
3900	1.04	1.57	2.09	2.61	3.13	3.82	3.82				
5100	0.61	0.92	1.22	1.53	1.84	2.45	2.92				
6300	0.40	0.60	0.80	1.00	1.20	1.60	2.01				
7500	0.28	0.42	0.57	0.71	0.85	1.13	1.42				
8700	-	0.32	0.42	0.53	0.63	0.84	1.05				

\*Refer notes 1-4.

#### SPAN TABLE INTERNAL COLD STORAGE

#### SL Grade EPS-FR Core / 0.6mm Steel Skins. Maximum span (mm):

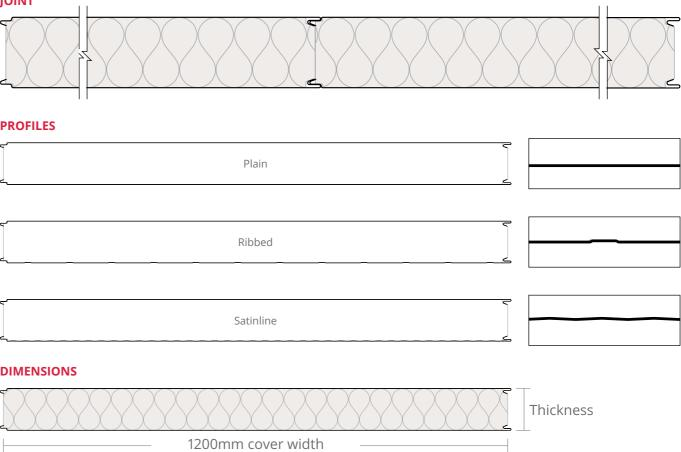
Single Span, internal cold storage 0°C or more											
		Panel	Thickness	s (mm)	i) .						
50	75	100	125	150	200	250					
-	5700	7100	8300	9300	10800	12000					
-	5100	6500	7500	8200	9500	10700					
-	5100	6300	7200	7800	9000	9900					
	50	50         75           -         5700           -         5100	Panel 50 75 100 - 5700 7100 - 5100 6500	Solution         Panel Thickness           50         75         100         125           -         5700         7100         8300           -         5100         6500         7500	Solution         Panel Thickness (mm)           50         75         100         125         150           -         5700         7100         8300         9300           -         5100         6500         7500         8200	Solution         Panel Thickness (mm)           50         75         100         125         150         200           -         5700         7100         8300         9300         10800           -         5100         6500         7500         8200         9500					

Multi Span, internal cold storage 0°C or more									
		Panel Thickness (mm)							
Span (mm)	50	75	100	125	150	200	250		
Walls (Non-Load Bearing)	-	6500	7500	8900	9100	10500	11700		
Walls (Load Bearing)	-	6000	6900	7700	8400	9700	10900		
Ceilings	-	5300	6000	6900	7500	8600	9600		

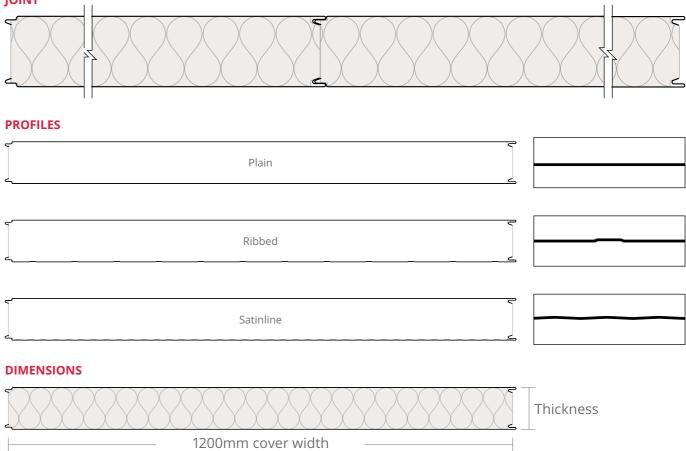
\*Refer notes 3-10.



#### JOINT



< د_	Plain
	Ribbed
	Satinline



Group 1 Panel up to 250mm thick with steel 'wall-wall' and 'wall-ceiling' angles fixed with steel rivets or screws at maximum 300mm centres is classified as Group 1. Group 2 Panel up to 150mm thick with aluminium 'wall-wall' and 'wall-ceiling' angles fixed with aluminium rivets or screws at 300mm centres is classified as Group 2. Panel thicker than 150mm requires steel 'wall-wall' and 'wall-ceiling' angles fixed with steel rivets or screws at 300mm centres to be classified as Group 2.

a. AS 55637.1 / AS ISO 9705 - BCA Group Number (Spec C1.10) SmoothPanel® EPS-FR steel skinned insulated building panels conform to the requirements of the BCA Specification C1.10 as either Group 2 or Group 1 depending on the thickness and

EPS-FR

1200

Grade

Plain

Core

Length

Width (cover mm)

Thickness (mm)

External Materia

External Finishes

Internal Material

Internal Finishes

Paint System Acoustic Properties

Exterior Colour Options

Interior Colour Options

Material Group Numbers

Bushfire Attack Level

Fire hazard properties Ignitability Index Spread of Flame Index Heat Evolved Index Smoke Index

construction detail

The technical information contained in this document cover a breadth of applications where SmoothPanel<sup>®</sup> may be used, which may be outside the scope of our Codemark certificate. Data specific to CodeMark certification can be found on SmoothPanel<sup>®</sup>s CoC CM40189.

- SPAN TABLE NOTES:
   Extended span tables including cyclonic regions C&D and 300mm thick panel are also available. Refer Solaris<sup>6</sup>.
   Fixing with min. 14g tek screws (x4 off) or mushroom head bolts (x2 off) per fixing point are available.
- Pressures specified are for wind gusts only per AS/NZS 1170.2.
- Deflection limit of spar1/50 applies, and in accordance with Serviceability Limit State criteria per AS/NZ5 1170.0 TABLE C1. This span table applies for cold storage constructed wholly within a larger enclosed building. Pressure relief port is to be provided for a freezer in accordance with Solaris<sup>®</sup>
- recommendation. Panel thicknesses of not less than 100mm are recommended for chillers, not less than 6.
- Panel thicknesses of not less than 100mm are recommended for Chillers, not less than 150mm for freezers and not less than 200mm for blast freezers, depending on structural considerations. Check 'R' value for insulation requirements. Fixing with mushroom head bolts (x1 off) minimum per panel per line of support is required. Self weight of the panel has been allowed for, plus an allowance of up to 10kg/m2 for light duty fittings (lights, etc.). No other dead loads permitted. Non-trafficable maintenance access (concentrated load) of 140kg on any span has been
- 8. 9.
- allowed for. Distributed live load of 0.25kPa (as per AS/NZS 1170.1) has been allowed for.



103 Ingram Road, Acacia Ridge, QLD 4110 Locked Bag 2600, Archerfield BC, QLD 4108 T +61 (0)7 3803 9333 F +61 (0)7 3323 8501 Free call 1800 077 044 E info@solaris.com.au www.solaris.com.au

application

SOLARIS

#### **TECHNICAL DATA SHEET**

Solaris Tech Data Sheets - SmoothPanel v6 Current as of: 28/07/22

Metecno Pty Limited trading as Solaris<sup>®</sup> ABN 44 096 402 934. The manufacturer reserves the right to change the specification without notice. Solaris<sup>®</sup> RidgePanel, CorroPanel and SmoothPanel are trademarks of Metecno Pty Limited. BlueScope, Colorbond<sup>®</sup>, Permagard<sup>®</sup> and colour names are trademarks of BlueScope Steel Limited. The colours shown in this publication have been reproduced to represent actual product colours as accurately as possible. However, given printing limitations, we recommend checking your chosen colour against an actual sample before placing orders. This advice is of a general nature only. Designers must provide for adequate structural performance and other Building Code requirements. Refer to Solaris<sup>®</sup> website for latest technical information as this information is subject to change. Consult Solaris<sup>®</sup> for your